# Learning 义务教育教科书・英语 (三年级起点)

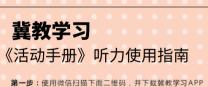




It's eas

动手册

U3 🗠 🖬





第二步:注册冀教学习APP账号



第三步:登录冀教学习APP,点击活动手册听力模块即可免费 使田听力内容

-





定价: 5.65元 全国价格举报电话: 12315

汀北表育出版社

598



# **Activity Book**

【中 国】河 北 教 育 出 版 社 合作编写 【加拿大】DC 加拿大国际交流中心



# 汀北南南出版社

# Contents

UNIT 1 Hello Again! / 2 Lessons 1 ~ 6 / 2 Again, Please! / 14

UNIT 2 Days and Months / 20 Lessons 7 ~ 12 / 20 Again, Please! / 32


UNIT 3 All about Me / 38 Lessons 13 ~ 18 / 38 Again, Please! / 50

UNIT 4 My Favourites / 56 Lessons 19 ~ 24 / 56 Again, Please! / 68


Listening Materials / 74

# 1 How Are You?

**1. Listen. Write the correct words.** 听音,完成答语。





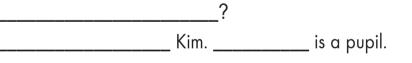






What's her name? Her name is Miss Zhang. She is a teacher.







What's his name? \_\_\_\_\_ name is Mr. Wood. He is a \_\_\_\_\_\_.

\_\_\_\_\_ Steven. \_\_\_\_\_.



\_\_\_\_\_

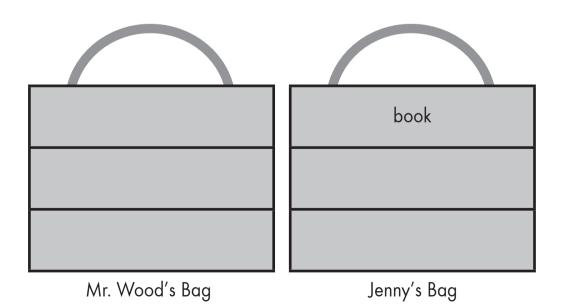
# 2 Is This Your Pencil?

**① 1. Listen and match.** 听音,连线。





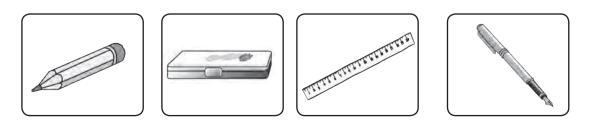
2. Mr. Wood and Jenny are shopping. Listen. Write each word in the correct bag. 听音,写单词。



# **3. Read and match.** 读一读, 连一连。

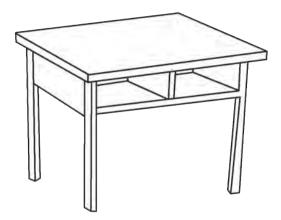
- A. Danny: Miss Zhang, is this your pen?Miss Zhang: No, it isn't. It's Mr. Wood's pen.
- B. Li Ming: Is this your pencil?
  Kim: No, it isn't.
  Li Ming: Whose pencil is it?
  Kim: It's Jenny's pencil.
- C. **Steven:** Whose pencil box is it? Is this your pencil box? **Danny:** Yes, it is.
- D. Li Ming: Whose ruler is it? Is this your ruler? Jenny: No, it isn't. It's Miss Zhang's ruler.





# **3 Where Are They?**

f 1. Listen. Draw the pictures. 听音, 画图。







Where is the pencil?

The pencil is \_\_\_\_\_ the pencil box.


W Danny?

Danny is the desk.

W the pens?

The pens are \_\_\_\_\_ the

crayons and the pencil box.




WORD LIST					
in	betwe	en	beside		
	where	is	are		

# **3. Look and write.** 看图,完成句子。

	lt's a	
	lt	<u> </u>
		·
They're		
They	·	
	·	

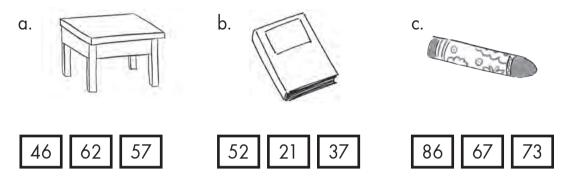
# A. Read and draw. 读一读, 画一画。

- a. Draw a blue schoolbag. Draw a pen beside it.
- b. Draw a pencil box. Draw five pencils and one ruler in it.

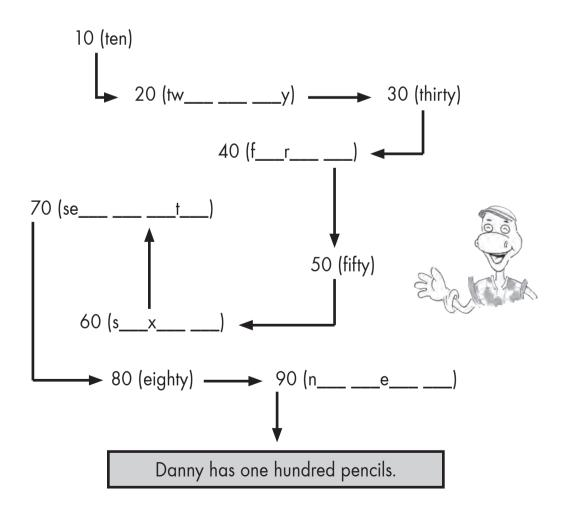


# 4 How Many Books Are There?

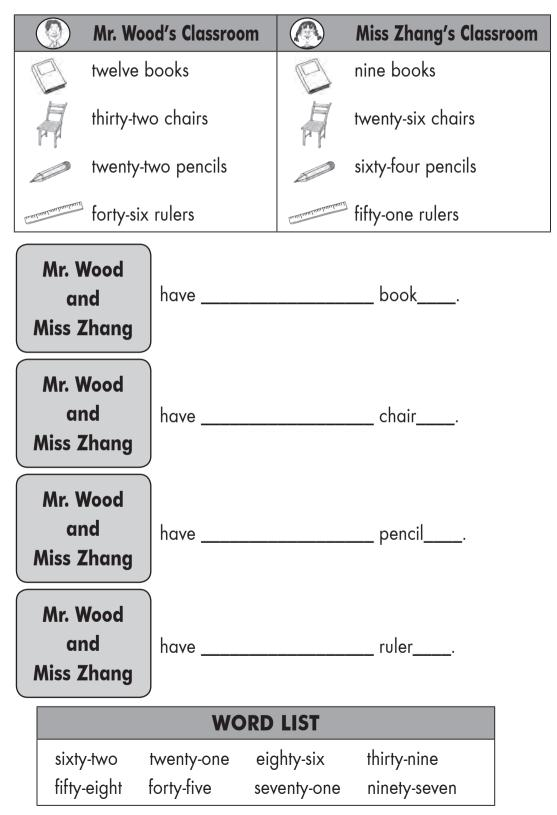
1. Listen and colour. 听音,给相应的数字涂色。



2. How many pencils does Danny have? Write the correct words. Danny 有多少支铅笔? 写一写。








# 5 Where Is Danny?

1. Listen. Match the pictures. 听音,连线。



# **3. Look and write.** 看图,完成句子。

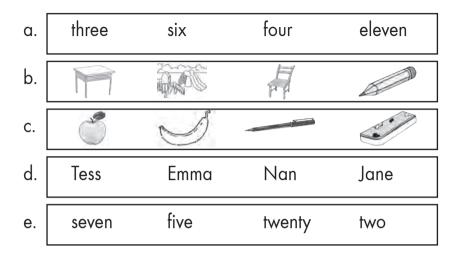
Where is Mr. Wood? He's in the
Where is Li Ming? He's on the
Where is Jenny? in the
Where?
WORD LIST

library classroom playground park Danny He She is in the

- **4. Read and tick or cross.** 读一读,每组单词画线字母读音相 同的画 ( $\sqrt{$ ),不同的画 ( $\times$ )。
  - ( ) a. <u>ea</u>t pl<u>ea</u>se t<u>ea</u> t<u>ea</u>cher ice cr<u>ea</u>m
  - ( ) b. sw<u>ea</u>ter br<u>ea</u>kfast br<u>ea</u>d h<u>ea</u>d m<u>ea</u>t
  - ) c. l<u>oo</u>k c<u>oo</u>l b<u>oo</u>k f<u>oo</u>t <u>goo</u>d (
  - ) d. f<u>oo</u>d n<u>oo</u>dle sch<u>oo</u>l aftern<u>oo</u>n classr<u>oo</u>m (

# 6 Little Zeke

**1. Listen and circle.** 听音,根据课文内容圈出答案。



# **2. Read and choose.** 读课文,选择正确答案。


(	) a. Tom, Nan and Jane are Emi	ma's
	A. friends	B. teachers
	C. sisters	D. brothers
(	) b. Sometimes, Little Zeke puts _	on the teacher's desk.
	A. a banana	B. an orange
	C. a pear	D. an apple
(	) c. Little Zeke wants to help Tess.	He wants her to feel
	A. happy	B. sad
	C. hot	D. cold
(	) d. Tess finds Little Zeke	her pencil box.
	A. on	B. in
	C. under	D. behind
(	) e. Now, Little Zeke has two frie	ends –
	A. Emma and Tom	B. Jane and Tess
	C. Emma and Tess	D. Mrs. Jones and Nan

# 🚵 3. Fill in the blanks. 填空。

Mrs. Jones: Is \_\_\_\_\_ your , Emma? Emma: No, Mrs. Jones. It is not \_\_\_\_\_ apple. Mrs. Jones: Is this Jane's apple? Emma: No, Mrs. Jones. It is not \_\_\_\_\_ apple. Mrs. Jones: Tom likes apples. Is this \_\_\_\_\_ apple? Emma: No, Mrs. Jones. It is not \_\_\_\_\_ apple. Mrs. Jones: Whose fis it? Emma: It is \_\_\_\_\_ apple.

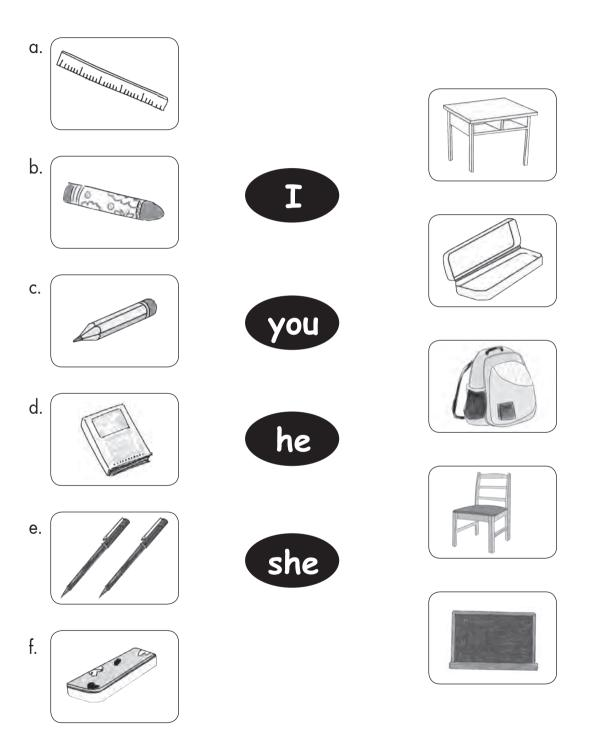
WORD LIST							
	his	my	her	this	Little Zeke's		

A. Do you want to be Little Zeke's friend? Talk to him. 跟 Little Zeke 谈一谈吧。



# Again, Please!

1. Listen. Match the pictures. 听音,连线。

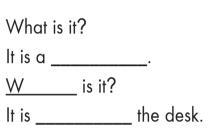


# 2. Look at the pictures. Fill in the blanks. 看图,填空。




What is it? It is a \_\_\_\_\_. Where is it? It is \_\_\_\_\_ the chair.









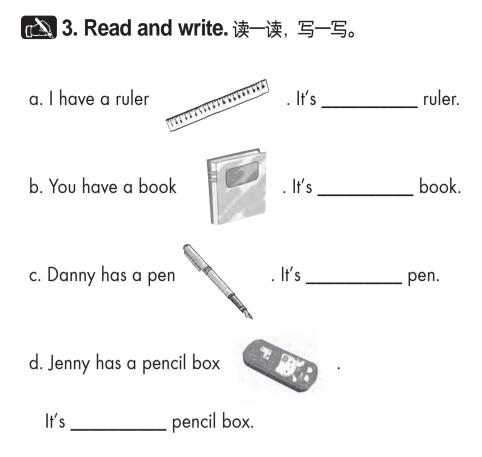












# A. Read and complete the dialogue. 完成对话。

Mr. Wood: Whose ruler is it? Is this \_\_\_\_\_ ruler, Jenny?

Jenny: No, it's not my ruler.

Mr. Wood: Is it Steven's ruler?

Jenny: No, \_\_\_\_\_ ruler is red.

Mr. Wood: Is it Kim's ruler?

Jenny: No, \_\_\_\_\_ ruler is yellow.

Mr. Wood: \_\_\_\_\_ ruler is it?

Jenny: It's Danny's ruler.

Т	Н	Ι	R	T	Y	E	Ν	U	E	۷		F	9
W	В	U	G	Ε	D	L	R	Y	F	S	0	Ι	30
E	F	0	R	Т	Y	S	Ε	۷	E	Ν	W	F	51
Ν	Y	U	L	Т	Ν	М	D	S	R	А		Т	20
Т	۷	E	Ν		Ν	E	Т	Ν	E	W	T	Y	
Υ	Н	E		G	Н	T	Y	0	Ν	E	А	0	81
W	W	J	Ζ	0	Р	Κ	U	Х	В	Ι	Ε	Ν	92
Ν		Ν	E	T	Y	T	W	0	L	R	۷	E	47

### **5.** Look, circle and write the words. 看图, 圈出相应的单词, 再写一写。

# **6. Read and match the sentences.** 读一读, 连一连。

- a. Whose pencil is it?
- b. Is this your book?
- c. What's he doing?
- d. Where is my book?
- e. How many pencils do you have?

Three.

It's under the chair.

It's Danny's pencil.

No. My book is green.

He's singing a song.

### 1. Use the words to make sentences. 连词成句。

a. Kim new pupil is a (.)

b. the on desk is schoolbag the (.)

c. Steven he front is in of (.)

d. is Danny's pencil box it (?)

e. ruler is whose this (?)

f. books how there many are (?)

**8. Read and check.** 读短文, 判断正 ( $\sqrt{}$ )误( $\times$ )。

Look at this picture. There are fifty-two pupils and a teacher in it. They are my classmates and Miss Zhang. In the picture, I'm beside Mike. John is in front of me. Mary is between Sue and Ann. We are on the playground and in front of the library. We are all happy in the picture.

- ( ) a. There are fifty-three students in the picture.
- ( ) b. Miss Zhang is my teacher.
- ( ) c. Mike is beside me.

- ( ) d. I'm behind John.
- ( ) e. Mary is between Ann and Sue.
- ( ) f. We are in the library.

### **9. Read and choose.** 读短文,选择正确答案。

I have a new schoolbag. It's red. It's on my desk. There is a pencil box and five books in the schoolbag. The pencil box is blue. There are two pencils, a ruler, a pen and six crayons in the pencil box.

- ( ) a. Is the schoolbag new or old?
  - A. It's new. B. It's old.
- ( ) b. Where is the schoolbag?

A. It's in my desk.

B. It's on my desk.

( ) c. How many books are there in the schoolbag?

A. There are five books.

B. There are six books.

( ) d. What colour is the pencil box?

A. It's red. B. It's blue.

( ) e. What's in the pencil box?

A. There are two pencils, a ruler, a pen and six crayons.

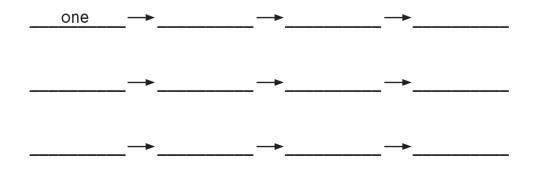
B. There are six pencils, a ruler, a pen and two crayons.

# 7 Months of the Year

**1. Listen and match.** 听音,将人物和对应的月份连线。

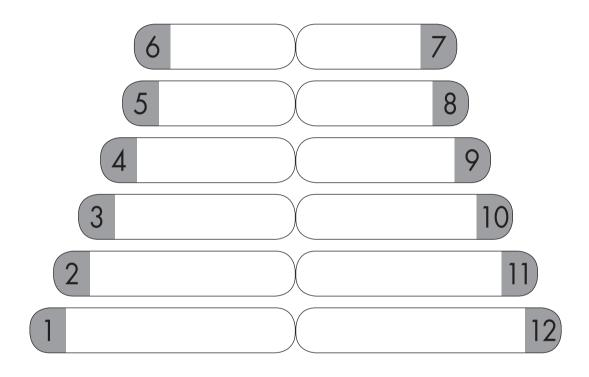
January	February	March
April		Μαγ
June		July
August		September
October	November	December


2. Write the numbers from 1 to 12. 写出数字 1 到 12。



3. Write the correct month beside each number to make a month mountain. 写出相应的月份单词。





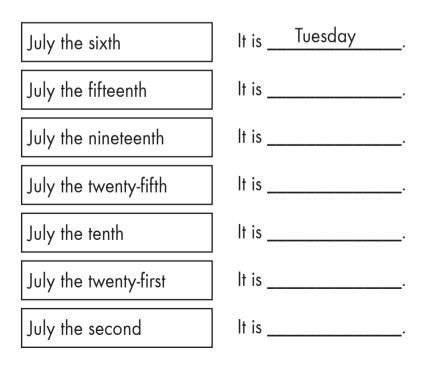


# 8 First, Second, Third

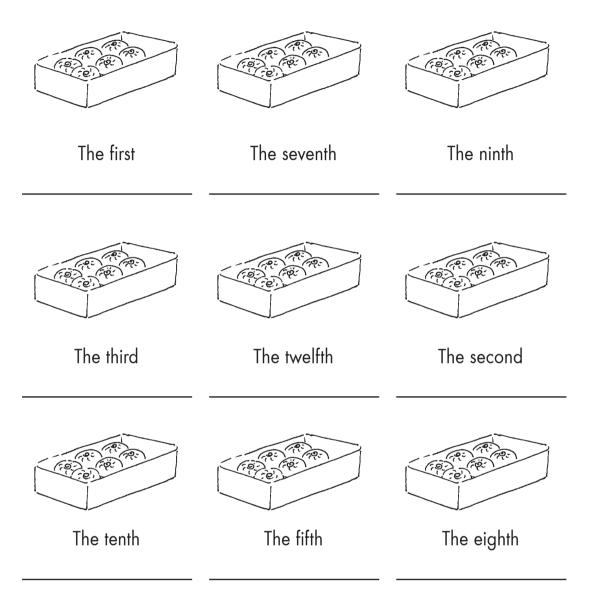
1. Listen. Circle the correct numbers on the calendar.
 Write the numbers in the blanks. 听音圈词,并写一写。

Sunday	Monday	Tuesday	Wednesday	Thursday	Friday	Saturday	asixth
				1	2	3	b
4	5	6	7	8	9	10	C
11	12	13	14	15	16	17	d
18	19	20	21	22	23	24	e
25	26	27	28	29	30	31	f

# **2.** Look at the calendar and write. 看上图,填空。



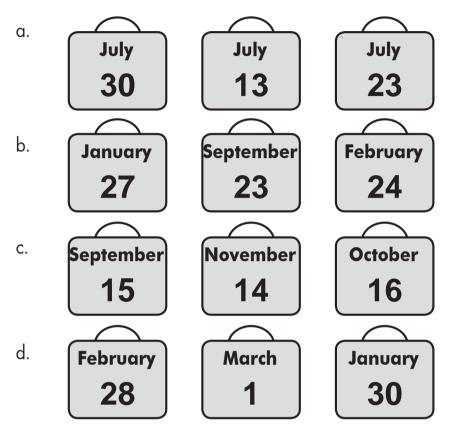
### 3. Months family is ready for lunch. Whose lunch is it? Write the correct names on the lines. 写出月份单词。



	1	WORD LIST	
January	February	March	April
May	June	July	August
September	October	November	December

# 9 When Is It?

즑 1. Listen. Circle the correct pictures. 听音, 圈图。



**2.** Match and talk. 连线,并和同伴说一说。

 a. What day is it?
 A. My birthday is August 15.

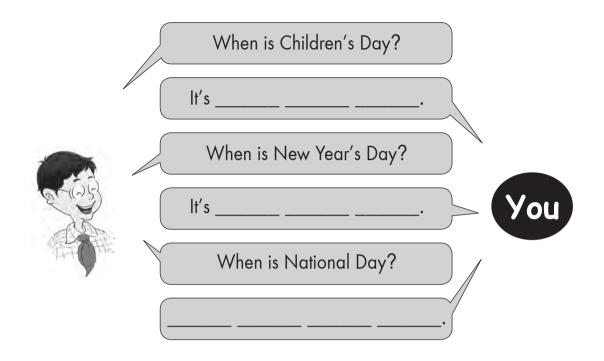
 b. What's your favourite colour?
 B. I like green.

 c. What's the date?
 C. It's Tuesday.


 d. When is the Spring Festival?
 D. It's March 18.

 e. When is your birthday?
 E. It's in February this year.

# 🚵 3. Fill in the blanks. 填空。




Now make up three questions to ask Danny. 现在问 Danny 三个问题吧。




# 10 Rain and Sun

1. Listen. Write the months and match them with the pictures. 听音,写出月份,将图片序号填入圆圈中。




### **2.** Write the words. Circle the words. 写一写, 圈一圈。



R	0	G	R	S	Ν	R
А	Q	В	А	Т	D	W
С	М	S	Ι	М	K	Ι
G	L	U	N	S	Р	Ν
М	I	N	E	$\sim$	Ζ	D
Y	К		N		W	R
С	L	0	U	D	S	F



**3. Write the opposite words.** 写出下列单词的反义词。

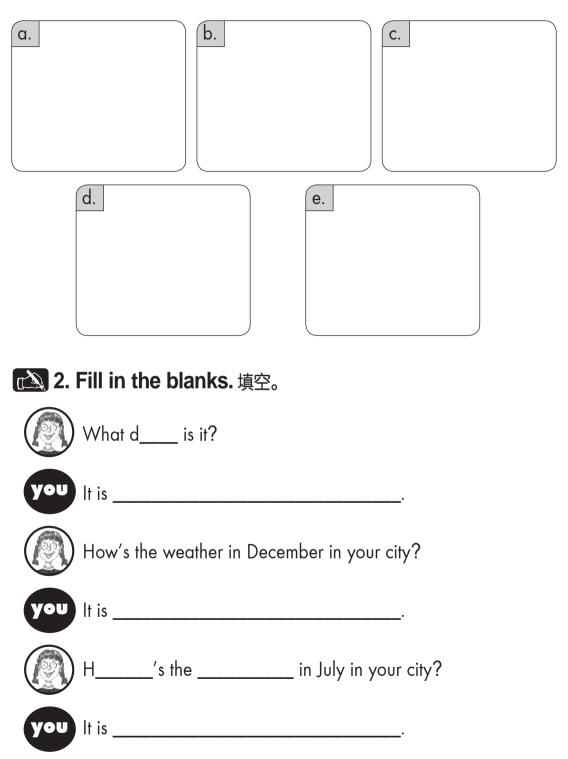


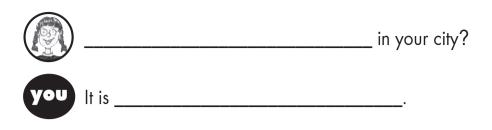
WOR	
sad	cold
right	no
big	tall
on	warm
far	old
short	young

WORD LIST

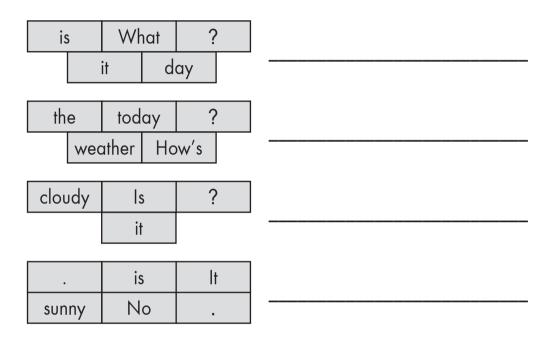
# 11 How's the Weather Today?

f 1. Listen. Draw the pictures. 听音, 画图。

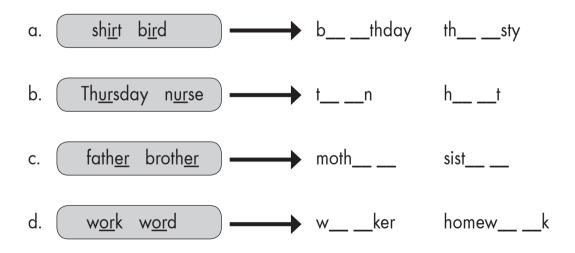




### **3. Use the words to make sentences.** 连词成句。



**4. Read and write.** 读一读,填写所缺字母。



# 12 Mr. Moon's Birthday

## 1. Which month is the best for Mr. Moon's birthday? Match the months with the reasons. 根据课文连线。



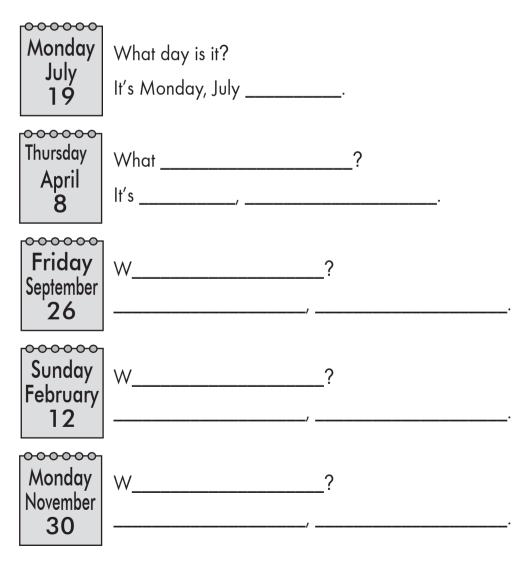
# **②** 2. Listen, tick or cross. 听音,根据听到的内容判断正 ( $\sqrt{}$ )误 (×)。

- ( ) a. The Spring Festival often comes in February.
  - ) b. The weather is warm and sunny in March.
  - ) c. There is rain, and trees are green in April.
  - ) d. The flowers are beautiful in May.
  - ) e. It's hot and sunny in July.

(

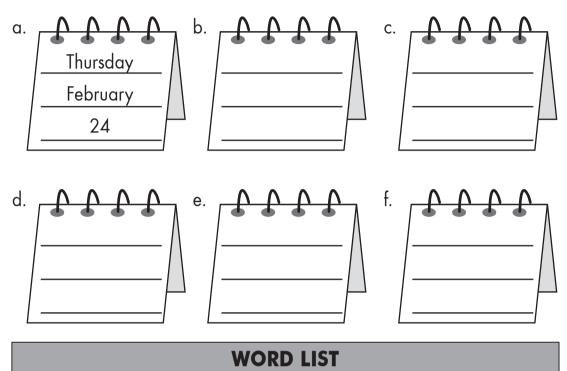
- ) f. It's nice and cool in October.
- ) g. You can play in the snow in November and December.

# 🚵 3. Look at the calendars. Fill in the blanks. 看图,填空。



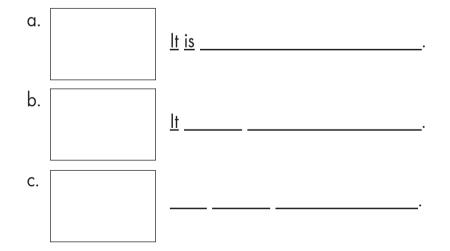
# Again, Please!


1. Listen. Fill in the blanks. 听音,填空。



Septembe	r Friday	Sunday	Wedr	nesday	May
Decemb	er Mond	ay Tue	sday Ju	une A	lugust

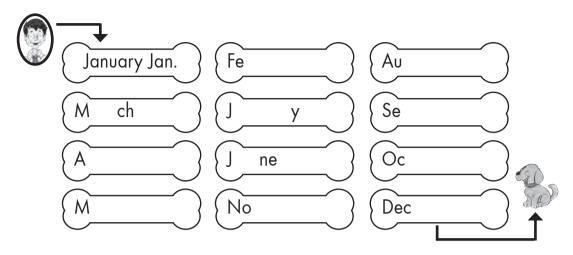
**2.** Listen. Draw and fill in the blanks. 听音, 画图, 填空。







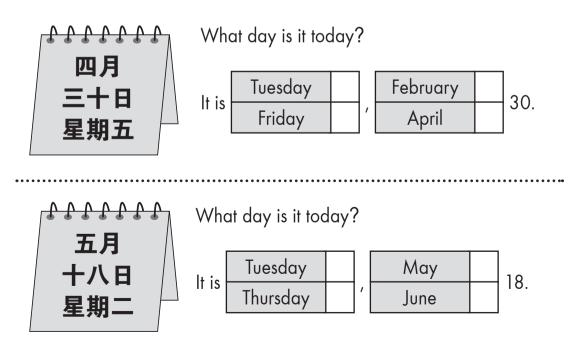
A. Complete the words and draw lines. 写单词,按月份顺序连线。



### **WORD LIST**

January February March April May June July August September October November December Jan. Feb. Mar. Apr. May Jun. Jul. Aug. Sept. Oct. Nov. Dec.

### **5.** Tick the correct words. Say the sentences. 勾出答案, 并说一说。





	Hello!
You	
	What's your name?
You	
	Nice to meet you.
You	
	What day is it?
You	
	How's the weather today?
You	
	When is National Day?
You	
	When is Children's Day?
You	
	When is your birthday?
You	

# **7. Choose and write.** 选词填空。

- a. I like \_\_\_\_\_ (snow/snowy). It's white.
- b. January the \_\_\_\_\_ (first/one) is New Year's Day.
- c. There are \_\_\_\_\_ (twelve/twelfth) months in a year.
- d. The girl \_\_\_\_\_ (in/on) red sweater is the third.
- e. Do you see the \_\_\_\_\_ (cloud/cloudy) and the

\_\_\_\_\_ (rain/rainy)?

f. – \_\_\_\_\_ (How/What) is the weather in August in Beijing?

- It's \_\_\_\_\_ (hot/cold) and \_\_\_\_\_ (sunny/snowy).

### **8. Use the words to make sentences.** 连词成句。

a. my third the is sister

b. day is this sunny a

c. July in whose is birthday

d. Festival Spring is when the

?

?

?

?

e. the rain you do see

f. June how weather the in is

### **9. Read and choose.** 读短文,选择正确答案。

Today is May the first. It's Sunday. It's International Workers' Day. It's also Mary's birthday. Mary has a birthday party at home. Her friends come to her home. They eat a birthday cake, noodles and some fruit. They play in the yard (院子). The weather is sunny and warm. They have a happy day.

- ( ) a. What day is it today?
  - A. It's Saturday. B. It's Sunday.
- ( ) b. When is International Workers' Day?
  - A. It's May the first. B. It's June the first.
- ( ) c. Whose birthday is it?
  - A. It's Mary's. B. It's May's.
- ( ) d. What do Mary and her friends eat?
  - A. They eat a birthday cake, noodles and some fruit.
  - B. They eat a birthday cake, noodles and some vegetables.
- ( ) e. How is the weather today?
  - A. It is windy and cool. B. It is sunny and warm.

# **Listening Materials**

#### Lesson 1

#### 1. Listen. Write the correct words.

a. What's her name?

- d. What's my name?
- b. What's his name? e. What's your name?

c. What's her name?

#### Lesson 2

1. Listen and match.

Mr. Wood: Jenny, is this your ruler?

- Jenny: No, it isn't.
- Mr. Wood: Whose ruler is it?
- Jenny: It's Danny's ruler.
- Mr. Wood: Danny, is this your pencil box?
- Danny: No, it's Jenny's pencil box.
- Mr. Wood: Steven, is this your crayon?

Steven: Yes. Thank you.

#### 2. Mr. Wood and Jenny are shopping. Listen. Write each word in the correct bag.

- a. Mr. Wood: What is it?b. Mr. Wood: What is it?Jenny: It is a book. I want it, please.Mr. Wood: I want it, please.
- c. Mr. Wood: What is it? Jenny: It is a pencil. Mr. Wood: I want it, please.
- d. Mr. Wood: What is it? Jenny: It is a crayon. I want it, please.
- e. Mr. Wood: What is it? Jenny: It is a ruler. Mr. Wood: I want it, please.
- f. Mr. Wood: What is it? Jenny: It is a pencil box. I want it, please.

#### Lesson 3

#### 1. Listen. Draw the pictures.

- a. Where is the pen? It is in the desk. b. Where is the pencil box? It is on the desk.
- c. Where is the ruler? It is beside the desk. d. Where are the crayons? They are under the desk.
- e. Where is the schoolbag? It's between the desk and the chair.

#### Lesson 4

#### 1. Listen and colour.

- a. How many desks do you have? I have fifty-seven desks.
- b. How many books do you have? I have fifty-two books.
- c. How many crayons do you have? I have seventy-three crayons.

#### Lesson 5

#### 1. Listen. Match the pictures.

- a. Where is Jenny? She is in the library.
- b. Where is Danny? He is on the playground.
- c. Where is Mr. Wood? He is in the classroom.

#### Lesson 6

#### 1. Listen and circle.

- a. How many friends does Emma have?
- b. Where does Little Zeke live?
- c. What does Little Zeke put on the teacher's desk?

астічіту воок 活动手册

- d. What is the name of Little Zeke's new friend?
- e. How many friends does Little Zeke have?

#### Again, Please!

#### 1. Listen. Match the pictures.

- a. Is this his ruler? Yes, it is his ruler.
- Where is his ruler? In front of the blackboard.
- b. Is this his crayon? No, it is her crayon.
  - Where is her crayon? On the desk.
- c. Is this your pencil? Yes.
  - Where is your pencil? In the pencil box.
- d. Is this my book? Yes.
- Where is my book? Beside the schoolbag.
- e. Are these his pens? No, these are her pens.
- Where are her pens? Between the chairs.
- f. Is this your pencil box? Yes.
  - Where is your pencil box? On the desk.

#### Lesson 7

#### 1. Listen and match.

- a. Mr. Smith's birthday is in June.
- c. Lynn's birthday is in February.
- b. Mrs. Smith's birthday is in March.
- d. Bob's birthday is in August.
- e. Jenny's birthday is in November.

#### Lesson 8

#### 1. Listen. Circle the correct numbers on the calendar. Write the numbers in the blanks.

a. six	b. twenty-two	c. thirty-one	d. nine
e. twenty-eight	f. nineteen		

#### Lesson 9

#### 1. Listen. Circle the correct pictures.

a. My birthday is July 13.b. My mother's birthday is February 24.c. My father's birthday is October 16.d. My sister's birthday is February 28.

#### Lesson 10

#### 1. Listen. Write the months and match them with the pictures.

a. January, February	b. March, April	c. May, June
d. July, August	e. September, October	f. November, December

#### Lesson 11

#### 1. Listen. Draw the pictures.

- a. How's the weather today? It's sunny.
- b. How's the weather today? It's rainy.
- c. How's the weather today? It's windy.
- d. How's the weather today? It's snowy.
- e. How's the weather today? It's cloudy.

#### Lesson 12

#### 2. Listen, tick or cross.

- a. The Spring Festival often comes in January or February.
- b. The weather is warm and sunny in March.
- c. There is rain, and trees are green in April.
- d. The flowers are beautiful in June.
- e. It's hot and sunny in August.
- f. It's nice and cool in September.
- g. You can play in the snow in November.

#### Again, Please!

#### 1. Listen. Fill in the blanks.

- a. What day is it? It is Thursday, February 24.
- b. What day is it? It is Sunday, August 18.
- c. What day is it? It is Wednesday, December 12.
- d. What day is it? It is Monday, June 7.
- e. What day is it? It is Tuesday, May 31.
- f. What day is it? It is Friday, September 24.

#### 2. Listen. Draw and fill in the blanks.

- a. How's the weather today? It is snowy.
- b. How's the weather today? It is sunny.
- c. How's the weather today? It is cloudy.
- d. How's the weather today? It is rainy.
- e. How's the weather today? It is windy.

#### Lesson 13

#### 1. This is a list of birthdays of Danny's family. Listen. Write the dates.

- a. My father's birthday is November 13.
- b. My mother's birthday is January 31.
- c. My sister's birthday is February 9.
- d. My brother's birthday is March 25.
- e. My grandmother's birthday is September 12.

#### 3. Listen and number.

- a. A: How old are you? B: I'm thirteen years old.
- b. A: How old is he? B: He's fifty-seven years old.
- c. A: How old is she? B: She's forty-three years old.
- d. A: When is your birthday? B: My birthday is August 12.
- e. A: When is her birthday? B: Her birthday is October 21.
- f. A: When is his birthday? B: His birthday is December 28.

#### Lesson 14

#### 2. Listen and circle.

She is one-point-four metres tall.

#### Lesson 15

#### 1. Listen and circle.

- a. What's his address? His address is 312 Park Road.
- b. Where do you live? I live on Fourth Street.
- c. What's her address? Her address is 459 Eighth Street.

#### Lesson 16

#### 1. Listen. Circle the correct pictures.

a. I go to school by car.

- b. I go to school on foot.d. I go to school by bus.
- c. I go to school by bike.

#### 2. Listen, tick or cross.

- a. Do you walk to school, Mary? Yes.
- b. How do you go to school, Lily? I go to school by bus.
- c. Do you live far from the school, Tom? No. I live near the school.
- d. How do you go to the park, Lynn? By car.
- e. Do you go to the restaurant by car, Li Ming? No. I ride my bike.

#### Lesson 17

#### 1. Listen. Draw lines to match the pictures.

- a. What do you like to do, Jenny? I like to fly a kite and play with my toys.
- b. What do you like to do, Danny? I like to read books and play on the computer.
- c. What do you like to do, Li Ming? I like to play ping-pong.

#### 2. Listen and tick.

Miss Zhang likes to listen to music and draw pictures. Mr. Wood likes to sing songs and watch TV. Steven likes to watch TV and draw pictures. Kim likes to play with her teddy bear and sing songs.

#### Lesson 18

#### 1. Listen. Draw 🕑 on the correct circles.

- a. Maddy the Monster lives in a big house.
- c. Maddy is five metres tall.
- e. Maddy likes to play basketball.

#### Again, Please!

#### 1. Listen and number.

a. I like to fly a kite.	b. I go to school by bus.	c. I live in a house.
d. I live near the restaurant.	e. I live near the library.	f. Let's go to the park.

#### 2. Listen. Draw lines to match the words with the pictures.

My name is Tom. I am twelve years old. I am one-point-six metres tall. I like to play ping-pong. My address is three-three-one Park Road.

My name is David. I am eleven years old. I am one-point-four metres tall. I like to watch TV. My address is three-one-seven Ninth Street.

My name is Jane. I am thirteen years old. I am one-point-five metres tall. I like to play with my toys. My address is three-one-three First Street.

#### Lesson 19

#### 1. Listen. Fill in the blanks. Help Danny draw and colour a monster.

Blue eyes. Red nose. Yellow mouth. Orange head. Black ears. Green body. Orange arms. Red hands. White legs. Brown feet.

#### Lesson 20

#### 1. Listen and number.

- a. I'm a cow. I like a scarf.
- c. I'm a chicken. I like a dress.
- e. I'm a cat. My favourite clothes are shoes.
- b. I'm a pig. I like shorts.
- d. I'm a sheep. I like a dress, too.

b. Maddy is ninety-nine years old.d. Maddy goes to school by bus.

f. I'm a dog. My favourite clothes are caps.

g. I'm a duck. My favourite clothes are sweaters.

#### Lesson 21

#### 1. Listen. Draw lines. Fill in the blanks.

I eat rice for breakfast at 7:30 in the morning. I eat dumplings for lunch at 12:30 in the afternoon. I eat noodles for dinner at 6:00 in the evening.

#### Lesson 22

#### 1. Listen. Tick their favourite subjects.

Wang Hong likes English. But her favourite subject is art. Guo Yang likes math. Math is his favourite subject. Lynn's favourite subject is PE. Li Qing likes math, English, science and art. And his favourite subject is science.

#### Lesson 23

#### 1. Listen. Write the correct numbers. Fill in the blanks.

On Saturday, I like to write a story. On Wednesday, I like to play on the computer. On Sunday, I like to sing a song.

On Monday, I like to read a book.

On Tuesday, I like to draw a picture.

On Thursday, I like to make my bed.

#### 3. Listen and write.

- a. My favourite colours are brown and blue.
- c. I like science, but math is my favourite subject. d. His favourite subjects are music and art.
- e. We like English and Chinese.

b. Their favourite clothes are shirts.

On Friday, I like to play ping-pong.

#### Lesson 24

#### 1. The Diffos are going to their house. Listen. Follow the correct answers.

- a. Are the Diffos the same with you?
- c. What do the Diffos like to wear?
- e. What do the Diffos like to eat for breakfast?
- g. What does David Diffo like to do?
- d. Does Debbie Diffo wear caps on her nose? f. What is their favourite dinner?
- h. What does Debbie Diffo like to do?

b. What is the Diffos' favourite colour?

i. What do they like to do in the library?

#### Again, Please!

#### 1. Listen. Circle the correct pictures. Fill in the blanks.

a. I like socks. b. I like noodles. d. I like to read a book. c. I like to play with a ball.

### 2. Listen. Fill in the blanks. Colour the picture.

#### b. brown desk

- c. orange shirt e. red shoes f. blue socks d. green ruler
- g. yellow hair

#### 3. Listen and match.

My name is Jack. My favourite clothes are T-shirts. My favourite food is fish. My favourite subject is science.

My name is Anna. My favourite clothes are skirts. I like to eat noodles. I like art.

My name is Jane. I like to wear a dress. Dumplings are my favourite food. Music is my favourite subject.

My name is Tom. I like to wear shorts. I like to eat chicken. Math is my favourite subject.

- a. black pencil