

(三年级起点)

活动手册

Activity Book





冀教学习

《活动手册》听力使用指南

第一步:使用微信扫描下面二维码,并下载翼教学习AP





第二步:注册冀教学习APP®





第三步:登录冀教学习APP,点击活动手册听力模块即可免费







全国价格举报电话: 12315

(三年级起点)

循动手皿

Activity Book

【中 国】河 北 教 育 出 版 社 合作编写 【加拿大】DC 加拿大国际交流中心



五年级下册

汀北部首出版社

Contents

UNIT 1 Going to Beijing / 2

Lessons 1 ~ 6 / 2 Again, Please! / 14

UNIT 2 In Beijing / 20

Lessons 7 ~ 12 / 20 Again, Please! / 32

UNIT 3 Writing Home / 38

Lessons 13 ~ 18 / 38 Again, Please! / 50

UNIT 4 Did You Have a Nice Trip? / 56

Lessons 19 ~ 24 / 56 Again, Please! / 68

Listening Materials / 74

1 I Am Excited!

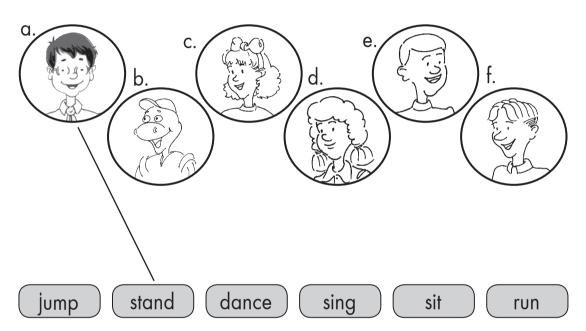
1. Read and follow the directions. 读一读,按指令做动作。

- a. Stand up.
- b. Sit down.
- c. Jump.

d. Run.

- e. Please sing. f. Please dance.

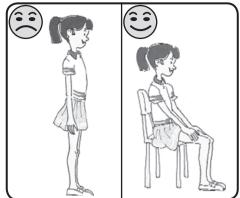
2. Listen. Match the pictures with the words. 听音, 连线。




3. Look, say and write. 看一看,说一说,写一写。



b.




C.



4. Look at the pictures. Say what you want to do (walk, jump, run, sing, dance, stand or sit) and write what your mum says. 看图,说一说你想做的和妈妈说的。

a.



on the street

b.



on the bus





in the restaurant

d.



in the park


Example:


On the street, I want to run.

Mum: No! Don't run. Please walk.

2 What Are You Doing?

1. Listen and draw 🕃 or 😉 . 听音,判断。





2. Look, say and write. 看一看,说一说,写一写。



Danny is looking at the flowers.
(Danny, look at the flowers)



(the boy, read a book)




(the girl, draw a picture)



(the teachers, sing a song)

3. Look and answer the questions. 看图,回答问题。



Hello. My name is Tony. I'm a little boy. This is my family. What are they doing? Let's ask.

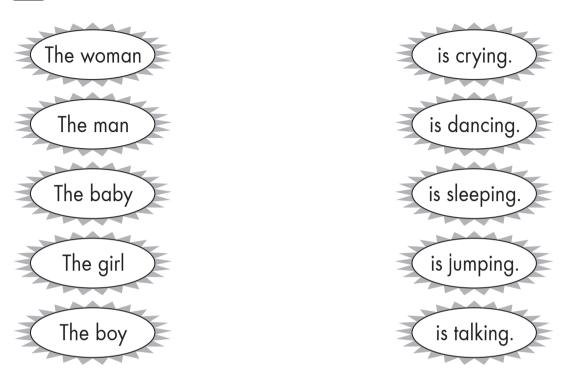
iony: what are you doing, Grandfather?
Grandfather: I'm
Tony: What are you doing, Grandmother?
Grandmother:
Tony: What are you doing, Dad?
Dad:
Tony: What are you doing, Mum?
Mum:
Tony: What are you doing, Lily?
Lilv·

WORD LIST

play football water the flowers read the newspaper drink tea listen to music

3 Who Is Singing?

1. Listen and match. 听音, 连线。



2. Read and circle. 读句子,圈出相应的图。

a. – Who is singing? – Jenny is singing.





b. - Who is crying? - The girl is crying.





c. – What is the baby doing? – He is sleeping now.






d. - Are you singing? - No, we are talking.





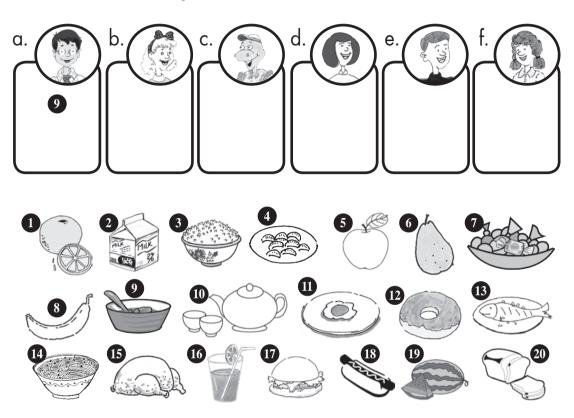
3. Look and answer the questions. 看图,回答问题。



- a. Who is playing?The girl is playing.
- b. Who is singing?
- c. Who is crying?
- d. Who is drawing a picture?
- e. Who is drinking tea?

4 Who Is Hungry?

1. Listen. Write the number for each food picture in the correct place. 听音,把代表食物的序号放到正确的位置。



2. Talk, write and draw. 说一说,写一写,并画出需要的食物。

a. – Who is hungry?

– _____ is ____.

name

– Would you like _____?

– Yes, please.

b. – Who is thirsty?	}
– is	
name	
– Would you like	}
– No, thank you.	


3. Look and answer the questions. 看图,回答问题。

happy		√			
sad	√				
hungry					√
thirsty				√	
tired			√		


a.	Who is happy? The woman is happy.
b.	
C.	
d.	
e	

5 What Are They Doing?

1. Listen, number and write. 听音,标号,写单词。




2. Look, say and write. 看一看,说一说,写一写。




a. – <u>Who</u> is hot? – The <u>boy</u> is hot.
 What is the boy doing? — He is running.
b. – is sad? – The is sad.
– What is the doing? –
c. – is hungry? – The is hungry.
– What is the doing? –
d. – is thirsty? – The is thirsty.
– What is the doing? –
e. – is tired? – The is tired.
– What is the doing? –
WORD LIST
baby boy girl man woman eat drink sleep cry run
3. Read and write. 读一读,完成句子。
Hello! My name is Mike. I'm a boy. Today is Sunday. I don't go to school. What am I doing now? I am doing my homework. What's my family doing? Let's see. My grandfather is drinking tea. My grandmother is watching TV. My father is reading the
newspaper. My mother is listening to music. What is my little sister doing? She is drawing a picture.
doing? She is drawing a picture. a. Mike <u>is doing his homework.</u>
doing? She is drawing a picture.
doing? She is drawing a picture. a. Mike <u>is doing his homework.</u>
doing? She is drawing a picture. a. Mike is doing his homework. b. Mike's grandfather
doing? She is drawing a picture. a. Mike is doing his homework. b. Mike's grandfather c. Mike's grandmother

6 Danny Is Lost!

1. Listen and draw 😂 or 😉 . 听音,判断。



2. Look and circle. 看图, 圈一圈。



They are in the (car/train).



Li Ming gets the (tickets/pictures).



Danny is (eating/looking at) the fruit.

d.



Danny is (running/walking) to the train.

3. Read the story and choose. 读课文,选一选。

	a.	Who	is	not	going	on	a	trip	to	Beijing	?
--	----	-----	----	-----	-------	----	---	------	----	---------	---

A. Danny.

B. Mr. Li.

C. Jenny.

- D. Li Ming.
-) b. How do they go on a trip to Beijing?
 - A. By train.

B. By car.

C. By plane.

- D. By bus.
- () c. Who gets the tickets?
 - A. Mrs. Li.

B. Danny.

C. Jenny.


- D. Li Ming.
- () d. What happens to Danny?
 - A. He is crying.
- B. He is lost.
- C. He is singing.
- D. He is dancing.
- () e. What does Danny want to buy?
 - A. Vegetables.
- B. Fruit.

C. Bread.


D. Meat.

Again, Please!

1. Listen and circle. 听音, 圈图。



2. Listen, number and write. 听音,标号,写单词。





a.	Who is reading? The man is reading.	
b.		?
c.		?
d.		?
e. (?

4. Read and write. 读一读,写一写。

L	4. Redd and Write. K	₹, → →₀
5	l'd like a pear	I'd like an
_		WORD LIST
Ļ	I'd like some	egg soup chicken apple
		dumplings orange rice pear
		banana hamburger hot dog
(bread tea noodles milk

5. Read, match and write. 读一读,连一连,写一写。

What would they like to drink or eat? Let's read!

Mrs. Li: What would you like, Jenny?

Jenny: I'm thirsty. I would like some water, please.

Mrs. Li: Would you like some water, Danny?


Danny: No, thanks. I'm hungry. I'd like some fruit and some candy, please.

Mrs. Li: What would you like, Li Ming?

Li Ming: I'm hungry and thirsty. I'd like some bread and juice.

What would you like, Mum?

Mrs. Li: I'm thirsty. I'd like some tea.



6. Read and choose. 读一读,选择正确答案。

) a. The baby is	now.	
	A. cry	B. cries	C. crying
() b. The man is	playing cards _	his friends.
	A. and	B. with	C. to
() c. She is singir	ng a song	the baby.
	A. on	B. and	C. to
() d. I would like	an and	l candy.
	A. bread: a	B. apples: ai	nv C. orange: so

() e. My father is talking the man Danny.
	A. in; to B. with; on C. to; behind
() f. — is hungry? — Jenny is hungry. I'm thirsty.
•	A. What B. When C. Who
1) g. – What is the boy doing? – He
1	, ,
,	A. jump B. jumps C. is jumping
() h. Danny is not looking of the window. He is looking
	a picture.
	A. out; at B. at; out C. to; on
(■ 7. Look and answer the questions. 看图,回答问题。
a.	Who is writing?
b.	What are Mr. and Mrs. Smith doing?
C.	What are Lynn and Bob doing?
d.	Who is watching TV?

8. Look and write. 看图表,写一写。

		Pose and a second		
I			$\sqrt{}$	
You				
She				
He		V		
We				V
We They				

a.	l am playing with my toys.
b. _.	
C.	
d.	
e.	
f.	


9. Use the words to make sentences. 连词成句。

a.	don't d	own ple	ease sit	(.)					
b.	window	looking	is of	the	she	out	(.)		
c.	woman	reading	the m	e is	beh	ind	(.)		

d.	Danı	ny looking what is at	(?)
e.	like	you water some would	l (?)
	<u>1</u> 10	D. Read the questions and one of the section of th	choose the correct answers
() () a. Who is talking?	
() () b. Where is Danny?	
() () c. What are they doing?	
() () d. Who is hungry?	
() () e. Would you like some	fruit?
() () f. Are you singing, Jenny	?
() () g. May I play with the b	aby?
	(A. The baby is hungry. C. Yes, you may. E. No, you may not. G. They are drawing pictures. H. Yes, please. I'd like an apple a I. The man behind you is talking. J. They are reading books. K. I don't know. I can't find Danny L. No, I'm not. Danny is singing. M. Danny is talking. He is talking N. No, thanks. I'd like some water	to a boy.

7 Arriving in Beijing

1. Listen and number. 听音, 标号。



2. Look and write. 看一看,写一写。

a. This is a <u>boy</u>. That is a _____, too. They are b____.



b. This is a g______, too. They are g_____.



c. This is a g_____. That is a b_____.

They are c____.








e. This is a w_____. These are w_____.

3. Look and fill in the blanks. 看图, 填空。



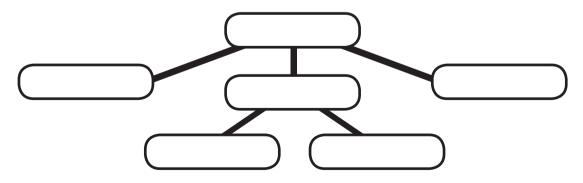
WORD LIST

women people children many men

Look! There are _____ on the street. I see three ____, two ____ and three ____.

They are walking.


(1) 4. Fill in the chart. 填表。




WORD LIST						
men	women	children	boys	girls	people	

8 Tian'anmen Square


1. Listen and draw 😉 or 😉 . 听音,判断。



2. Look and write. 看一看,写一写。



Jenny can fly her kite high. "This is _____," says Jenny.



Danny can't fly a kite. "This is _____," says Danny.


C.

	7777

"I hurt my arm!"	
Danny. He is	·
"Don't	I can
you	ı," says Jenny

word LIST says sad easy difficult help worry

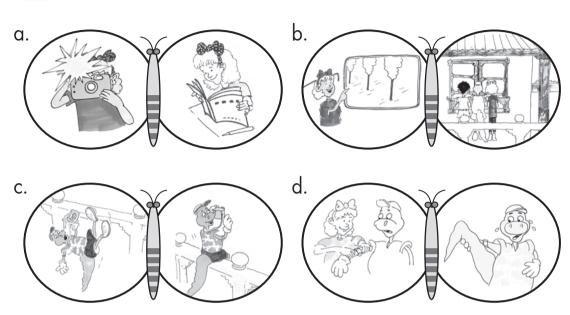
3. Look. Tick or cross. 看图,判断正 ($\sqrt{}$) 误 (\times)。



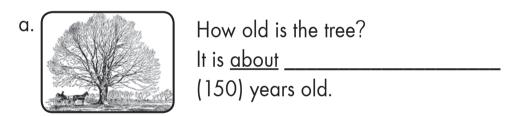
- () a. There are many people in the picture.
- () b. Some people are taking pictures.
- () c. A child is playing with a ball.
- () d. Some men are singing and dancing.
- () e. Some women are flying kites.

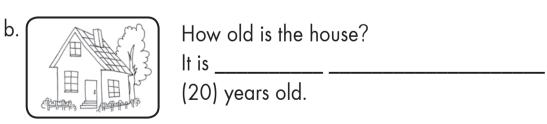
9 The Palace Museum

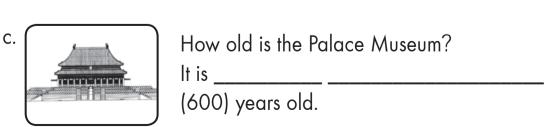
1. Listen and circle. 听音, 圈图。



2. Look and write. 看图,完成句子。








3. Read and choose. 读一读,选一选。
Jenny:
Li Ming: It's sunny. Let's go to the Palace Museum.
Jenny: Great!
Li Ming: It's about six hundred years old.
Jenny: That's old!
(At the Palace Museum)
Danny: Let's look in the window!
Li Ming:
Jenny: I see some chairs and tables. They are old.
Li Ming:
Jenny : They are brown.
Danny:
Li Ming and Jenny: Sure.
A. May I take your picture? B. What do you see? C. What colour are they? D. How's the weather today? E. How old is the Palace Museum?
4. Read. Tick or cross. 读一读,判断正(√)误(×)。
It's sunny today. The sky is blue. The palace is red and yellow. It's beautiful! Danny, Jenny and Li Ming visit the Palace Museum. Danny wants to take a picture of Jenny and Li Ming. But he falls and hurts his tail. Poor Danny!
 () a. It's rainy today. () b. The palace is red and blue. () c. Danny, Jenny and Li Ming visit the Palace Museum. () d. Jenny wants to take a picture of Danny and Li Ming. () e. Danny falls and hurts his head.

10 The Great Wall

1. Listen and circle. 听音, 圈图。



2. Read and match. 读一读, 连一连。

- a. How long is the Great Wall?
- A. About 2000 years old.
- b. How old is the Great Wall?
- B. About 6000 kilometres.
- c. How do they go to the Great Wall?
- C. His cap flew away.

d. What do you see?

- D. By bus.
- e. What happened to Danny on the Great Wall?
- E. I see a restaurant.

3. Look, say and write. 看一看,说一说,写一写。

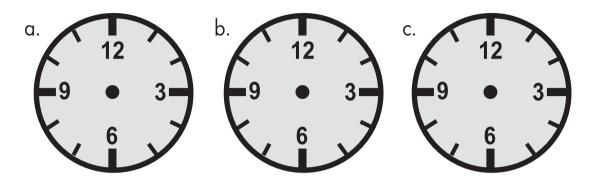
a.		How do you feel?	
(I feel afraid.	
b. (2)	o de la companya della companya dell	How does Danny feel?	
C.		How does the girl feel?	
d.		How do they feel?	WORD LIST
e.		How do you feel?	happy hungry sad tired
			afraid
4. Re	ad and fill	l in the blanks. 读一读,填空。	
a. Red is _		Green is go. Yellow is	·
b. Don't be		, Danny. I can yo	u. Follow me!
c. We are		Let's have a rest.	
d. The parl	k is beautif	ul. Let's a picture.	
e. – Why d	are the boy	s crying? – They	hungry.
	_	WORD LIST	

tired wait feel take stop help


afraid

11 Shopping in Beijing

1. Listen and draw the time. 听音, 画时间。



2. Listen and number. 听音, 标号。



3. Look and fill in the blanks. 看图, 填空。

My mother and I		_ on Wangfujing
Street. We look _		some shops. We
buy	gifts	my family
and friends. We	are	and tired.
But we	hарру.	

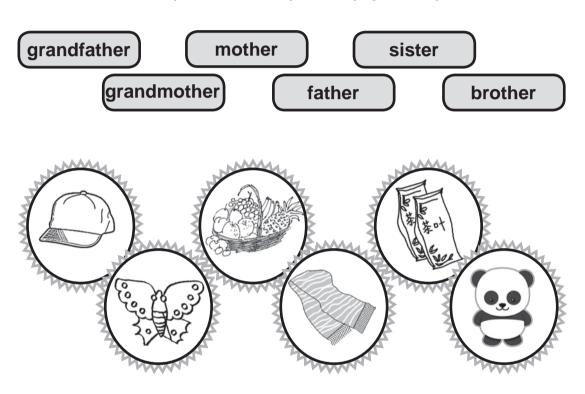
	W	OR	D L	IST		
feel	shop	in	for	busy	many	





4. Read and match. Draw and say. 读短文, 连线, 然后画图并说一说。

I buy some gifts for my family. I buy some tea for my grandfather. I buy some fruit for my grandmother. I buy a scarf for my mother and a cap for my father. I buy a toy panda for my sister and a beautiful kite for my brother. They like my gifts very much.




If you go on a trip, what do you want to buy for your family? Please draw and say.



12 A Visit to the Great Wall

1. Listen and draw 😌 or 😌 . 听音,判断。



2. Read the story and choose. 读课文, 选一选。

- () a. How long is the Great Wall?
 - A. It's about 2000 years old.
 - B. It's about 6000 kilometres long.
-) b. How old is the Great Wall?
 - A. It's about 2000 years old.
 - B. It's about 600 years old.
- () c. Is the Great Wall very old?
 - A. Yes, it is.

- B. No, it isn't.
- d. Can we write or draw on the Great Wall?
 - A. Yes, we can.


B. No, we can't.

- e. What do people say about the Great Wall? A. He who does not go to the Great Wall is not a true man. B. He who goes to the Great Wall is a happy man. **3. Read and answer the questions.** 读一读,回答问题。 My parents and I are going to the Great Wall. It's far from my home. We go there by bus. It is sunny and the sky is blue today. I learn some interesting things about the Great Wall. It is very old – about 2000 years old. It is very long – about 6000 kilometres long. I learn a Chinese saying about the Great Wall. What is it? It is "He who doesn't go to the Great Wall is not a true man." I come to the Great Wall and I'm a true man now. a. How do they go to the Great Wall? b. How is the weather today? c. How old is the Great Wall? d. How long is the Great Wall?
- e. What's the Chinese for "He who doesn't go to the Great Wall is not a true man"?


4. Please say what we can do or what we can to on the Great Wall. 说一说我们在长城上能做和不能做的事情。

Again, Please!

1. Listen and circle. 听音, 圈图。



2. Listen and draw 😌 or 😌 . 听音,判断。



3. Look and fill in the blanks. 看图, 填空。

a.
THE STATE OF THE S

- What are these _____ doing?
- They are walking on the street.



- What is the girl doing?
- She is _____ a ____.



These _____ are doing Tai Chi.



The light is red. Please _____.

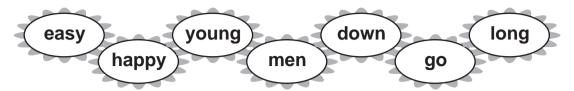


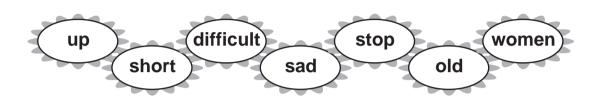
- What are the _____ doing?
- They are running.



- How does Danny feel?
- He feels _____.

4. Match the opposite words. 将意思相对或相反的词连线。





5. Read and match. 读一读, 连一连。

a. How long is the desk?

A. Eleven years old.

b. How old is the girl?

B. | Sure.

c. How do you go to the Great Wall?

C. He feels tired.

d. How does he feel?

D. I see some tables and desks.

e. What do you see?

E. By car.

f. (May I take your picture?

F. Two metres long.



6. Read and choose. 读一读,选择正确答案。

() a. That is the	e baby's father.	
	A. man	B. woman	C. girl
() b. These are five	·	
	A. women	B. man	C. baby
() c. Women and child	ren are	
	A. people	B. babies	C. man
() d. Boys and girls are	e	
	A. men	B. women	C. children
() e. Mary buys a scar	f her mothe	r.
	A. for	B. with	C. to
() f. Some people are	pictures	the square.
	A. take; at	B. look; in	C. taking; on
() g. Danny is so	He looks	_ fifteen shops.
	A. careful; of	B. busy; in	C. afraid; at
() h. Danny his	s arm. He is	
	A. hurts; sad	B. worry; happy	C. is playing; tired
() i. — is the P	alace Museum?	
	– It's about six hu	ndred years old.	
	A. How long	B. How old	C. How tall
() j. — is the g	irl?	
	She is standing	the man.	
	A. Where; beside	B. What; with	C. When; behind



7. Read and answer the questions. 读一读,回答问题。

Jenny, Danny, Li Ming and Mrs. Li want to go shopping on Wangfujing Street. It's not far from the hotel. They don't want to take a bus. They want to walk there. What do they want to buy? Jenny wants to buy a scarf for her mother, some tea for her father, a kite for her sister and a cap for her brother. Li Ming wants to buy a T-shirt for his father. Danny wants to buy a big toy panda. Mrs. Li doesn't want to buy anything.

a. Who wants to go shopping?						
b. Where do they want to go? c. How do they go there?						
. What does Jenny want to buy?						
e. What does Li Ming want to buy? f. What does Danny want to buy? g. What do you want to buy? Please write.						

8. Look, say and write. 看一看,说一说,写一写。





In picture A, there are two women. They are talking.
n
In picture B,
9. Use the words to make sentences. 连词成句。
a. dancing, women, are, some, old
b. Jenny, high, can, very, her, fly, kite
c. his, some, friends, buys, for, tea, Tom
d. Great, how, the, old, is, Wall
e. is, it, time, now, what
10. Write about a place of interest in Beijing. 写一写北京的一处名胜古迹。

Listening Materials

Lesson 1

2. Listen. Match the pictures with the words.

- a. Li Ming! Don't jump! Please stand beside the desk.
- b. Danny! Let's run!
- c. Jenny! Let's sing!
- d. Kim! Don't sing. Please dance.
- e. Steven! Let's jump!
- f. Mr. Wood! Don't stand up! Please sit down.

Lesson 2

- 1. Listen and draw @ or @.
- a. A: What is Li Ming doing now? B: He is reading a book.
- b. A: What is Jenny doing now? B: She is singing a song.
- c. A: What is Danny doing now? B: He is drawing a picture.
- d. A: What is Jenny doing now? B: She is looking out of the window.

Lesson 3

1. Listen and match.

The woman is talking. The man is sleeping. The baby is crying.

The girl is dancing. The boy is jumping.

Lesson 4

1. Listen. Write the number for each food picture in the correct place.

- a. Li Ming would like some soup, some rice, some chicken and an orange.
- b. Jenny would like a hamburger, an egg and a banana.
- c. Danny would like a donut, a hot dog, some juice and some candy.
- d. Li Ming's mother would like some tea, some noodles and some watermelon.
- e. Steven would like some dumplings, some fish and an apple.
- f. Kim would like some bread, some milk and a pear.

Lesson 5

1. Listen, number and write.

- a. A: Are they dancing? B: No, they are playing cards.
- b. A: What is the girl doing? B: She is jumping.
- c. A: Are you reading a book? B: No, I'm drawing a picture.
- d. A: Is the boy sitting? B: No, he is standing.
- e. A: Is the baby crying? B: No, he is sleeping.
- f. A: What are you doing? B: We are talking.

Lesson 6

- 1. Listen and draw @ or @.
- a. Li Ming's mother is driving the car.



- b. They are sitting down.
- c. Mr. Li says good-bye to them.
- d. "Don't forget your fruit," says Mr. Li.

Again, Please!

1. Listen and circle.

- a. A: Would you like some candy? B: Yes, please.
- b. A: Who is reading the book? B: The man is reading the book.
- c. A: Who is hungry? B: Danny is hungry. He wants to eat.
- d. A: What is the girl doing? B: She is dancing.

2. Listen, number and write.

a. jump b. walk c. run d. sit e. sing f. stand

Lesson 7

1. Listen and number.

- a. There are some men in the park. They are running and doing Tai Chi.
- b. There are many women in the park. They are singing and dancing.
- c. There are many people in the park. Some are reading. Some are playing.
- d. There are many children in the park. They are playing.

Lesson 8

1. Listen and draw ⊜ or ⊜.

- a. The men are talking.
- b. These children are standing.
- c. The man is taking a picture.
- d. There are some people on the street.

Lesson 9

1. Listen and circle.

- a. May I take your picture?
- b. Jenny is looking in the window.
- c. Help! I'm falling!
- d. Danny hurts his tail.

Lesson 10

1. Listen and circle.

- a. The Great Wall is very old and long.
- b. Danny sees a hotel.
- c. We need to take a bus.
- d. The boy feels afraid. He is crying.

Lesson 11

1. Listen and draw the time.

- a. A: What time is it? B: It's half past nine.
- b. A: What time is it? B: It's seven ten.

c. A: What time is it? B: It's eight forty-five.

2. Listen and number.

- a. I buy a scarf and a cap for my friend.
- b. Danny loves shopping. He looks in many shops.
- c. What does Danny have? It's a big panda!
- d. Mrs. Li, Li Ming and Jenny sit down.

Lesson 12

1. Listen and draw ⊕ or ⊕.

- a. The Palace Museum is very old.
- b. They are on the Great Wall. They feel happy.
- c. Danny is taking a picture on the Great Wall.
- d. They are jumping and running on the Great Wall.
- e. Be careful, Danny! Your cap!
- f. They are going to the Great Wall by car.

Again, Please!

1. Listen and circle.

- a. Jenny is looking out of the window.
- b. These children are sad. They are crying.
- c. These men are doing Tai Chi.
- d. A: What happened, Danny? B: I hurt my tail.
- e. A: How does the girl go to school? B: She walks to school.
- f. A: What time is it? B: It's 6:30.

2. Listen and draw (2) or (3).

- a. They are shopping at the supermarket.
- b. The old woman is reading a book.
- c. The man is flying a kite.
- d. There are five people in the family.

Lesson 13

1. Listen. Match the pictures with the words.

- a. Li Ming wants to send an email to his father.
- b. Jenny wants to send a book to her sister.
- c. Danny wants to send a postcard to his mother.
- d. I want to send a letter to my friend.

2. Listen and draw @ or @.

- a. This postcard has a picture of the Great Wall.
- b. That postcard has the Palace Museum on it.
- c. This postcard is four yuan.
- d. I'll take two postcards, please.

Lesson 14

1. Listen and draw @ or @.

- a. I want to send this postcard to my dad.
- b. Don't forget the stamp.



- c. It has a picture of the Great Wall on it.
- d. Write the address first.

Lesson 15

1. Listen and circle.

A: Excuse me, where is the post office? B: Go straight. Turn left, and then turn right.

Lesson 16

1. Listen and circle.

- a. A postcard is slow.
- b. I want to send an email to my father.
- c. The email doesn't need stamps.
- d. Good idea! Can we use the computer?

Lesson 17

1. Listen and draw (2) or (3).

- a. Danny is writing an email on the computer.
- b. It is sunny in Beijing.
- c. A: How much is the stamp? B: It's 3 yuan.
- d. This postcard has a picture of the Great Wall on it.

Lesson 18

1. Listen and draw the picture.

Little Zeke is sitting on the desk. He is sitting on the left. There is a computer on the desk. There is a postcard beside the computer. There is a gift under the desk. The gift is for Little Zeke!

Again, Please!

1. Listen and number.

- a. A: It has a picture of the Palace Museum. B: It's beautiful.
- b. A: Can I use the computer? I want to send an email. B: Sure.
- c. A: What are you doing? B: I'm sending some letters.
- d. A: How much for two postcards? B: Five yuan.

2. Listen and draw the lines.

A: Excuse me, where is the park? B: Go straight down this street. You'll see the traffic lights. Turn left at the lights. Turn right at the library. Then go straight. You'll see the park on your left.

Lesson 19

1. Listen and circle.

- a. What are you doing, Jenny?
- b. What do you like to do on Sundays?
- c. Where did you go yesterday?
- d. What did you do last night?
- e. How did you go to the park yesterday?

Lesson 20

1. Listen and match.

- a. A: What did you do yesterday, Jenny? B: I watched a film with my parents.
- b. A: What did you do yesterday, Danny? B: I had lunch in a restaurant.
- c. A: What did you do yesterday, Li Ming? B: I shopped in a supermarket.
- d. A: What did you do yesterday, Steven? B: I went to a park and saw some children.

Lesson 21

1. Listen and fill in the blanks.

- a. Li Ming read a story at home yesterday.
- b. Look at this photo. We were on the train to Beijing.
- c. Where did you go last night?
- d. We can write an email on the computer.
- e. I feel happy. How do you feel?

Lesson 22

1. Listen and match.

Jenny and Danny bought some gifts. Jenny bought a sweater for her mother and a cap for her father. Danny bought a scarf for his mother and a T-shirt for his father.

Lesson 23

1. Listen and fill in the blanks.

This is an email to Jenny and Danny from Li Ming. What did Li Ming write? Let's read.

Dear Jenny and Danny,

Here are some photos of our trip to Beijing. I had a great time with you in Beijing. I like the Palace Museum and the Great Wall. They are great. How is Danny's tail? Please write back soon.

Li Ming

Lesson 24

1. Listen. Match the names with the pictures.

Mrs. Jones has a bed for Little Zeke. Mrs. Jones has a book for Tom. Mrs. Jones has a ball for Emma. Mrs. Jones has crayons for Tess.

Again, Please!

1. Listen and circle.

- a. A: What did you do yesterday, Jenny? B: I washed the clothes.
- b. A: What did you do last night, Danny? B: I played on the computer.
- c. A: What did you do yesterday, Li Ming? B: I played football with my friends.
- d. A: What did you do last Sunday, Kim? B: I went to the zoo.

2. Listen and choose.

- a. What did you eat for dinner?
- b. What do you do on Saturdays?
- c. Where did you go yesterday?
- d. Who did you see on the street?
- e. What did you do yesterday?