



想是那

Activity Book



河北部青出版社







(一年级起点)

循環學學

Activity Book

【中 国】河 北 教 育 出 版 社 合作编写 【加拿大】DC 加拿大国际交流中心



一年级 下册

Contents

Unit 1

Lessons 1-6 About Me

Unit 2


Lessons 7-12 My Family

Unit 3

Lessons 13-18 My Home

Unit 4

Lessons 19-24 Places to Go!




UNIT 1 Lessons 1~6 About Me



Lesson 1 This Is Me!


1 Draw and say.



This is me!
My name is _____.
I am _____ years old.

2 Listen and colour.









Lesson 2 How Old Are You?


1 Listen and circle.








7 8 9



6 7 8



2 Find the numbers and tell your friends.



Lesson 3 Happy Birthday!

1 Listen, tick and say.



2 Read and colour.


My birthday gifts.


a red car

a green book


three purple ballons

two yellow birds










Lesson 4 In the Morning

1 Make a clock.



It is 7 o'clock. Time for school!

2 Listen and match.





b.



c.



d.



e.














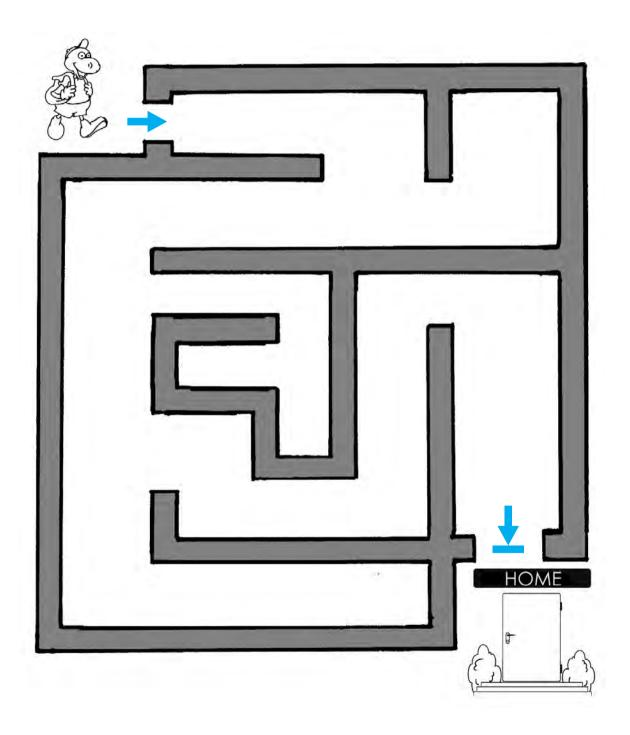
Lesson 5 In the Afternoon

1 Listen and colour.



2 Maze.


Help Danny find his way home. Draw \cdots from \rightarrow to \rightarrow 1.



Lesson 6 Play with My Friends!


1 Look and circle.


Let's go out and play!
What do you do with your friends?
Circle the pictures and colour the ___ red.



2 Look and colour.

What do you take to the classroom? Colour the pictures. What do you take to the playground? Circle the pictures.






Unit 1 Review

1 Listen and talk.

Teddy 4 years old Boy



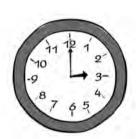
- a. What is his name?
- 6
- **b.** How old is he?
- 6

2 Read and match.

a. What time is it? It's three in the afternoon.



b. After school, we play in the park.




c. In the morning, we read and write.



d. In the afternoon, we sing and dance.



3 Colour and sing.



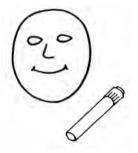
Happy BirthDay to you, Jenny!


UNIT 2 Lessons 7~12 My Family




Lesson 7 Danny's Family

1 Draw and talk.





Hello! I am Danny's father.



Hi, I am Danny's mother.

2 Look and talk.

How many are there in the families? Write down the numbers.



Lesson 8 Jenny's Family

1 Listen and number.



2 Draw and say.

Draw your family here.

	$\sim\sim$
)	• • • • •
	•
	•
•	•
	•
	•
	•
	•
	•
	•
	•
	•
) •	
	•
	•
	•
	•
	•
	•
•	•
	•
	•
	•
	•
	•
	•
	•
•	• • • • • •

This is me.


This is my ______.

This is my ______.

I love my ______.

Lesson 9 Li Ming's Family

1 Read and number.




- **a.** She is the mother.
- **c.** He is the father.

- **b.** He is the son.
- **d.** This is the family.

2 Look and talk.

Look at the two pictures. Who is different?



Lesson 10 Grandpa and Grandma



1 Write and say.

Talk about Li Ming's family.




He is _____.



He is _____.



She is .



She is

2 Read and match.



He is old.



The son is short.



She is young.



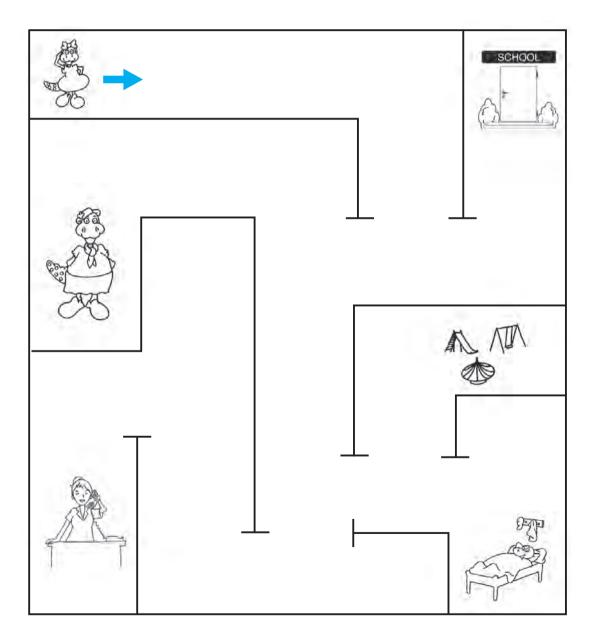
The father is tall.

Lesson 11 Aunt, Uncle, Cousin




Help Danny's cousin go to the playground.

Draw ····· from →.



2 Read and match.

- **a.** I am Danny.
- **b.** I am Danny's father.
- **c.** I am Danny's mother.
- **d.** I am Danny's aunt.
- e. I am Danny's cousin.



Lesson 12 I Love My Family!

1 Look and match.


Li Ming's father

Li Ming's cousin

Li Ming's grandma

Danny's aunt


Danny's uncle












2 Look and number.





a. Jenny b. sister c. brother d. mother e. father

Unit 2 Review

1 Listen and answer. a. Yes. b. C. d.

2 Read and draw.

He is my grandpa.	She is my aunt.

I have two uncles.

One is short. One is tall.

This is my mother.

3 Maze.

Help Li Ming find his mother and colour the line red. Help Danny find his mother and colour the line green.

