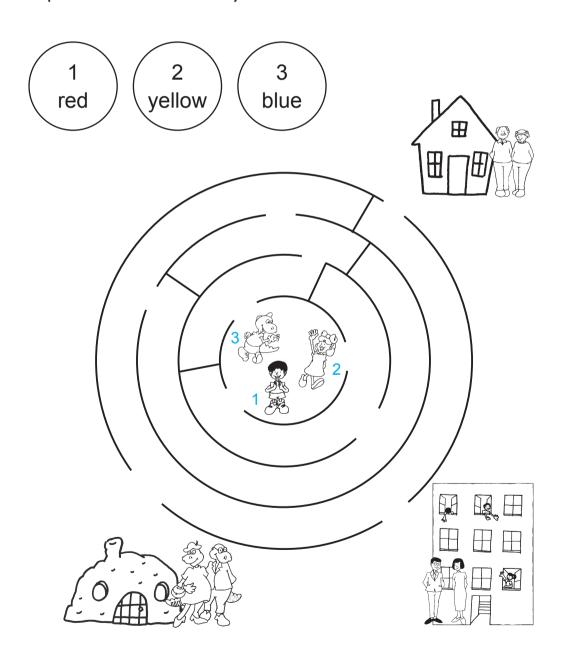
# UNIT 3 Lessons 13~18 My Home



# **Lesson 13 My Home**

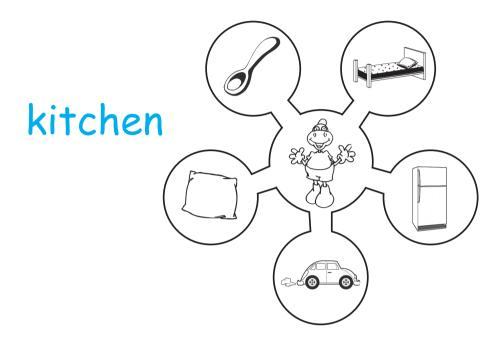
### 1 Let's do it!

Help them find their ways home.




## 2 Look and talk.

What can Danny find in the kitchen? Draw ····· between Danny and the pictures.




What can Li Ming find in the bedroom? Draw ..... between Li Ming and the pictures.




# **Lesson 14 Where Are They?**

1 Listen and match.







## 2 Colour the kitchen.





# Lesson 15 What Do You See?


#### 1 Listen and circle.








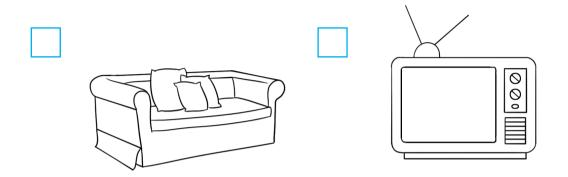


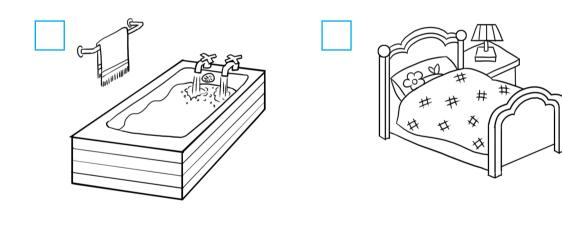


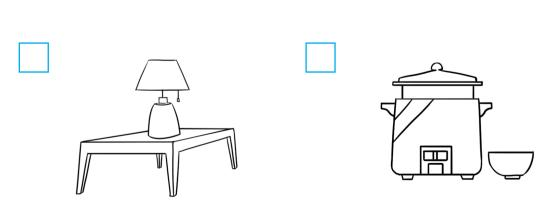


#### 2 Look and tick.

Can we put the things in the living room? Yes  $\sqrt{\phantom{a}}$  or No  $\times$ .








# **Lesson 16 My Bedroom**


## 1 Colour and say.

Who is at home? Colour them red. Who is at school? Colour them yellow.



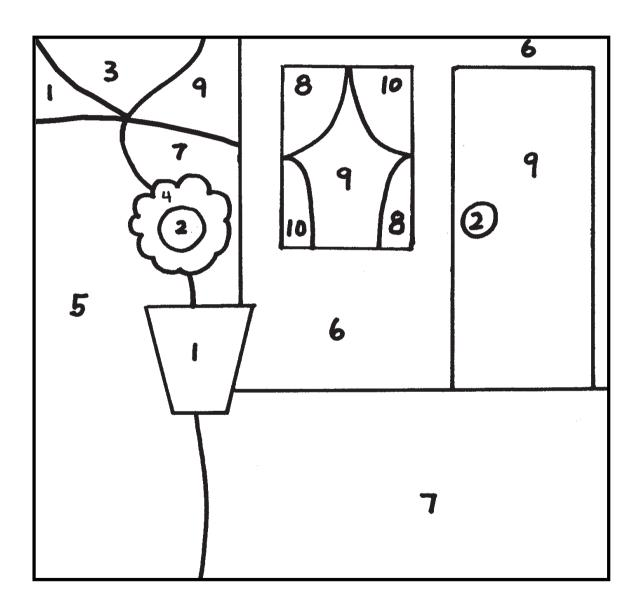
## 2 Listen and circle.

What does Danny want?



# **Lesson 17 At Home**

1 Listen and colour.



## 2 Colour and say.

I \_\_\_\_\_ in the \_\_\_\_.



# **Lesson 18 Fun at Home**

1 Look and match.

living room

bedroom

bathroom

kitchen



#### 2 Listen and match.

Match the people with the words.



sleep

kitchen



cook

bedroom



watch

bathroom



wash

living room

## **Unit 3 Review**

1 Read and match.

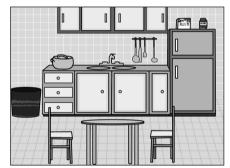
This is our living room.


I am in the bathroom.


I sleep in the bedroom.

I cook in the kitchen.



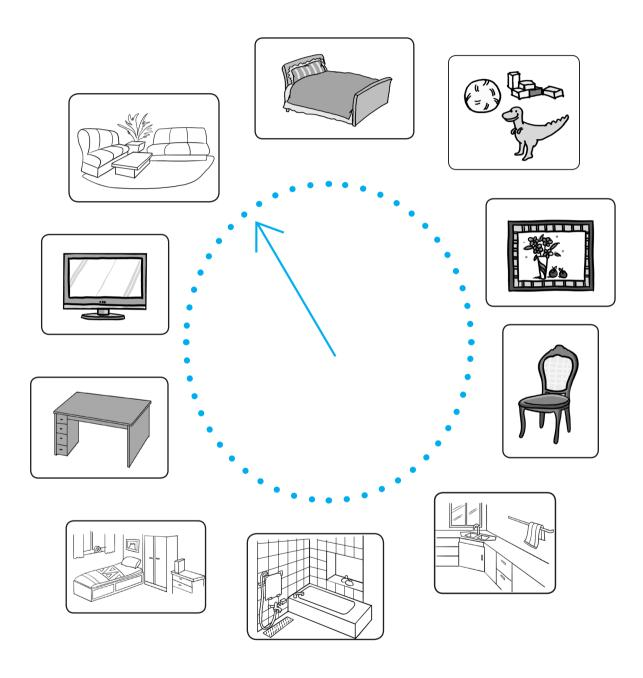






## 2 Spin and say.

#### What do you see?



#### 3 Look and talk.

What do you see?

