(一年级起点)



同步练习删



英语

一年级下册

[中 国]河北教育出版社 [加拿大] DC加拿大国际交流中心 万北表育去版社

合作编写







同步练习删

语

一年级下册

【中 国】河 北 教 育 出 版 社 合作编写 【加拿大】DC 加拿大国际交流中心



河北部青出版社

Ontents

■ UNIT 1

About Me / 2

■ UNIT 2

My Family / 16

■ UNIT 3

My Home / 30

UNIT 4

Places to Go! / 44

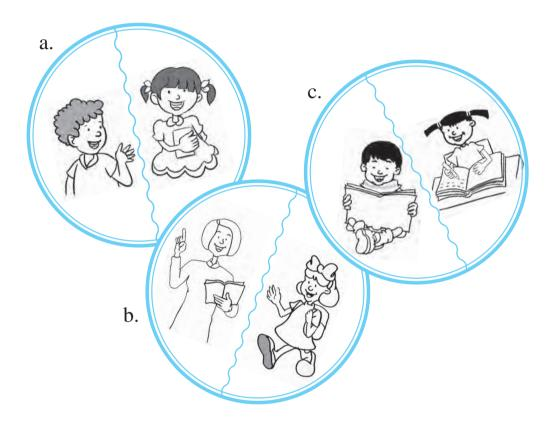
■ 听力材料 / 58



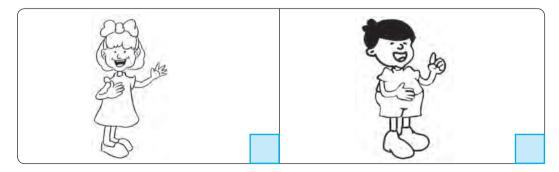


1 This Is Me!


■ 1. Listen and circle. 听一听,圈一圈。 🖁 🖁



- 2. Read and tick. 读一读,在正确的图片旁打 🗸 。 🖁 🖁
 - a. I am a girl.



b. I like to play.




■ 3. Draw and say. 画画并说说自己。 🖺 🖺 🖺

Hello! This is me.

My name is...
I am a boy.
I am a girl.

I am a student.



I like to read.

I like to play.

I like to draw.

I like red.

I like blue.

I like green.

亲爱的小朋友们,新的学期开始啦!跟同学们打过招呼了吗?还记得上学期我们学过的打招呼用语吗?

Hello!/ Hi! How are you? Fine. Thanks.

Nice to meet you. Nice to meet you, too.

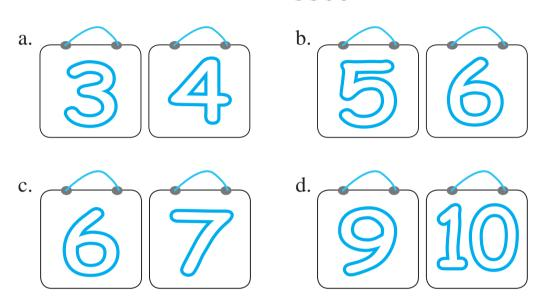
试着跟同学们用英文打声招呼吧!



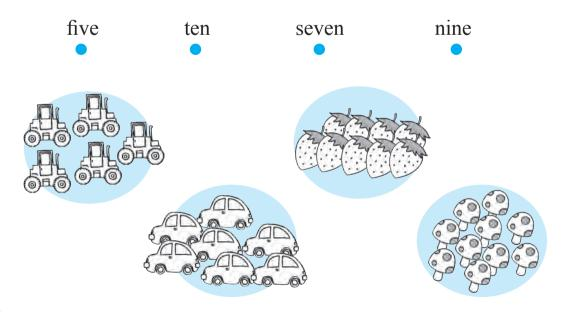


2 How Old Are You?


■ 1. Listen and colour. 听一听,涂一涂。(把听到的数字涂上自己喜欢的颜色哦!) ẫ ẫ ẫ ẫ



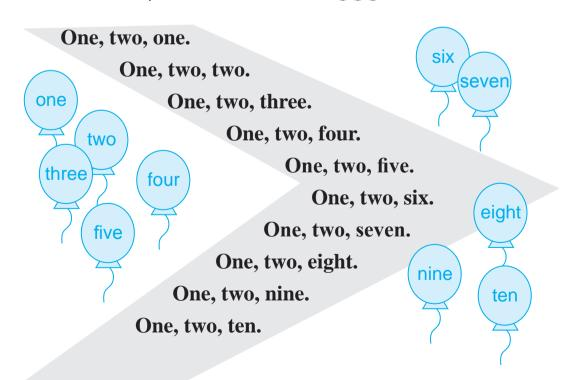
■ 2. Count and match. 数一数,连一连。 🖁 🖺 🖺



■ 3. Look and tick. 看一看,勾一勾。 🖁 🖁



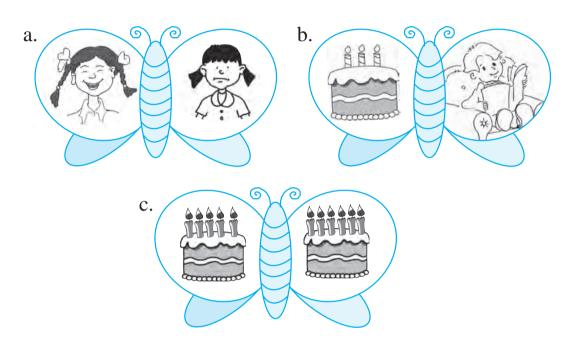
■ 4. Let's chant! 说歌谣! (大家一起来做拍手游戏,每行三个数字分别拍手、拍腿、再拍手。我们可以试着读快一点,会更有意思哦。) 🖁 🖁 🖁



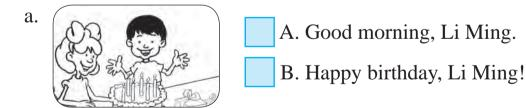


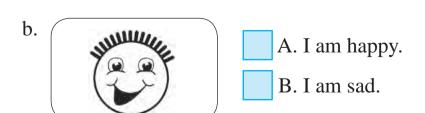
3 Happy Birthday!

■ 1. Listen and circle. 听一听,圈一圈。 🖺 🖺




■ 2. Look and tick. 看一看,给正确的句子打 🗸 。 🖁 🖁






■ 3. Read and draw. 读一读,画一画。(画出相应数量的蜡烛。) ễ ễ



■ 4. Follow the code and find the cake. 按照下面的顺序 密码,找到蛋糕。 🖁 🖁

Eight – Seven – One – Nine – Four – Three – Six – Two – Five – Ten



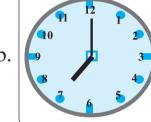


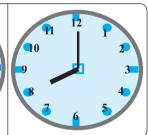
In the Morning

■ 1. Listen and circle. 听一听,圈一圈。兽兽兽









c. 9:00 10:00

a.



It's two o'clock.

b.



It's four o'clock.

c.



It's six o'clock.

d.



It's ten o'clock.

■ 3. Match and say. 连一连,说一说。 🖺 🖺 🖺






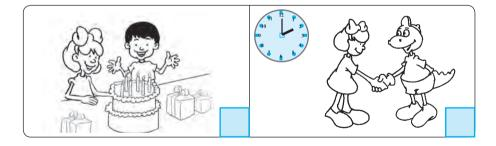


5 In the Afternoon

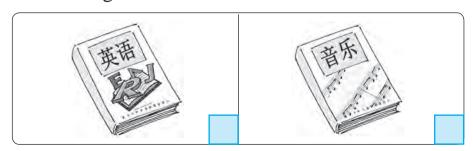
■ 1. Listen and number. 听音标号。 🕯 🕯 🗟



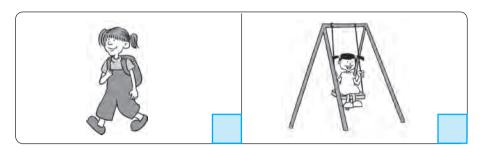
- 2. Read and tick. 读一读,在正确的图片旁打 √。 ễ ễ ễ
 - a. Good afternoon.



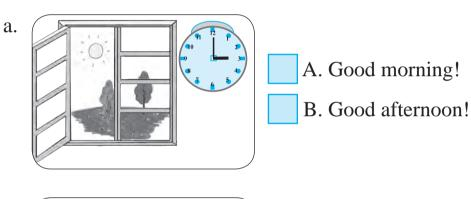
b. Let's learn English.

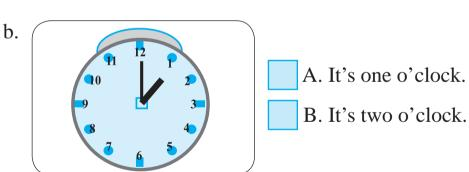


c. I go to school.



■ 3. Look and tick. 看一看,给正确的句子打 √。 🖁 🖁








小朋友们,我们每天在学校除了学习语文、 数学、英语,还要学很多别的科目。你知道这些 科目用英语怎么说吗?

Chinese 语文math 数学English 英语music 音乐art 美术P.E. 体育




Play with My Friends!

■ 1. Look and match. 看图,连线。 ễ ễ ễ ễ



■ 2. Listen and circle. 听一听,圈一圈。 🖁 🖁 🖁

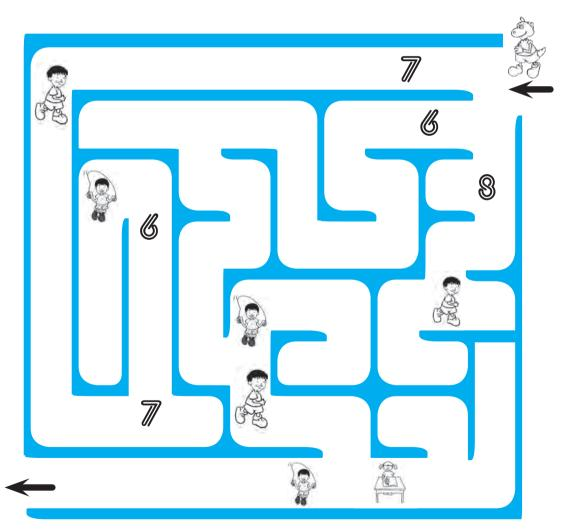


c.



■ 3. Follow the code and help Danny get out. 按照下面的顺序密码,帮 Danny 走出迷宫。 🖁 🖺 🖁

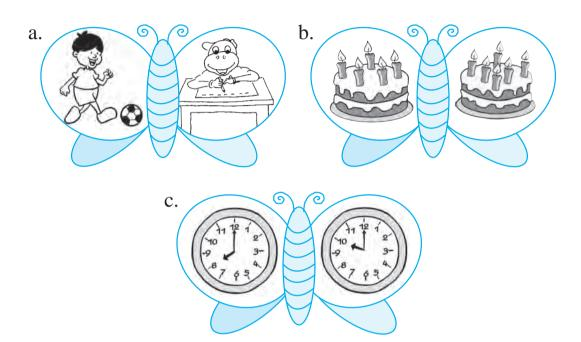
I'm six years old. ——— Let's run! ——— Let's jump!



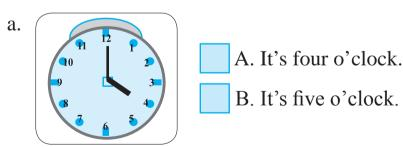


Unit 1 Review

■ 1. Listen and circle. 听一听,圈一圈。 🖁 🖁



■ 2. Look and tick. 看图片, 给正确的句子打 √。 <a>ê <a>ê





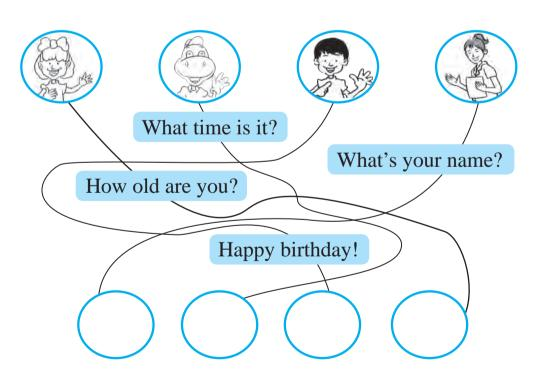
A. I am nine.

B. I am ten.

A. I am a teacher.

B. I am a student.

■ 3. Choose and say. 选一选,说一说。 🖁 🖺 🖺 🖺



A. Thank you!

C. I'm seven.


B. My name is _____.

D. It's two o'clock.




7 Danny's Family

■ 1. Listen and number. 听音标号。♡♡♡




■ 2. Look and match. 看一看, 连一连。〇〇〇



■ 3. Draw your family and say. 画一画你自己的家庭,然后说一说。♡♡♡

This is my family.



This is my father. This is my mother. This is me.

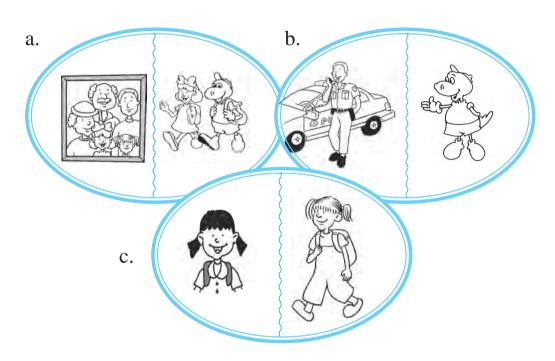


在英文中,爸爸妈妈的称呼有几种,爸爸:father, dad, daddy; 妈妈: mother, mom (或 mum), mommy(或 mummy)。爸爸妈妈每天辛苦劳动,我们应该怎么做呢?对啦,体谅他们的辛苦,帮忙做家务,自己的事情自己做!还有啊,一定要学会表达你对他们的爱! Ilove you! 我爱你(你们)!



3 Jenny's Family

■ 1. Listen and circle. 听一听,圈一圈。♡♡♡



■ **2.** Look and tick. 看一看,给正确的句子打 √。○○○○





- 1
 - A. This is Jenny's brother.
- B. This is Jenny's sister.

b.



- A. His name is Bob.
- B. Her name is Lynn.

c.



- A. This is Danny's family.
- B. This is Jenny's family.

d.



- A. This is Danny's family.
- B. This is Jenny's family.

■ 3. Read and circle. 读一读,圈出正确的图片。♡♡♡


a. This is Jenny's family.






b. This is her brother.





c. This is her sister.








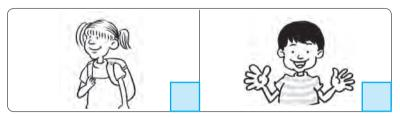
9 Li Ming's Family

■ 1. Listen and number. 听音标号。♡♡♡






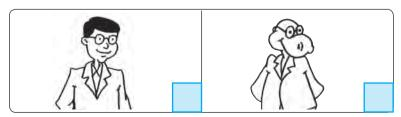
- 2. Read and tick. 读一读,在正确的图片旁打 √。♡♡♡
 - a. This is Li Ming.




b. This is Li Ming's mother.



c. This is Li Ming's father.



■ 3. Look and match. 看图,连线。♡♡♡




short

tall

■ 4. Let's chant. 说歌谣。♡♡♡

My Family

This is my mother, nice and dear.
This is my father, standing near.
This is my brother, big and tall.
This is my sister, sweet and small.
I love my family, everyone and all!

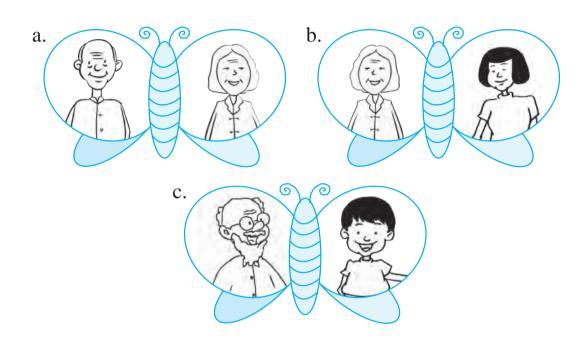






10 Grandpa and Grandma

■ 1. Listen and circle. 听一听,圈一圈。♡♡♡



■ 2. Look and tick. 看图片,给正确的句子打 √。 〇〇〇〇





- A. This is Li Ming's grandpa.
- B. This is Li Ming's grandma.

b.



- A. He is old.
- B. She is old.

c.



- A. Li Ming's father is tall.
- B. Li Ming's mother is tall.

d.



- A. Li Ming is young.
- B. Li Ming's grandpa is young.

■ 3. Look and say. 看一看,说一说。♡♡♡




This is	 	
He/She is		

Li Ming's grandpa Li Ming's grandma Li Ming's father Li Ming's mother Li Ming



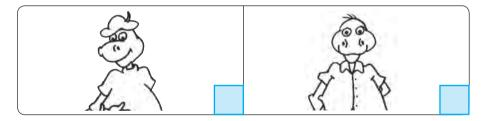
11 Aunt, Uncle, Cousin

■ 1. Listen and number. 听音标号。♡♡♡

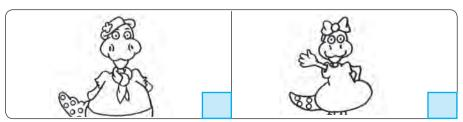




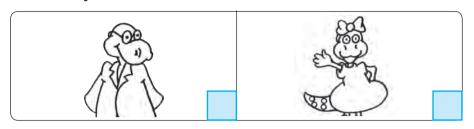
- 2. Read and tick. 读一读,在正确的图片旁打 √。 〇〇〇
 - a. He is Danny's uncle.




b. She is Danny's aunt.



c. She is Danny's cousin.



■ 3. Draw and say. 画一画,说一说。♡ ♡ ♡




小朋友,你知道吗?在汉语中,我们对和父母同辈的女性有很多称呼,如"姑姑"、"姨"、"伯母"、"婶婶"、"舅母"等,这些称呼在英语中只有一个,那就是 aunt; uncle 相当于我们的"叔"、"伯"、"舅"、"姑父"、"姨父"等;而cousin则是和自己同辈的亲戚,如"表哥"、"表弟"、"表姐"、"麦妹"、"堂哥"、"堂姐"、"堂妹"等。



12 I Love My Family!

■ 1. Listen and draw 알 or 这 . 听一听,图片和听到的 内容一致就画 😉 ,否则就画 😂 。 🔾 🔾 🔾







c.



■ 2. Read and tick. 读一读,在正确的图片旁打 √。♡♡♡









b.







She is my sister.

c.

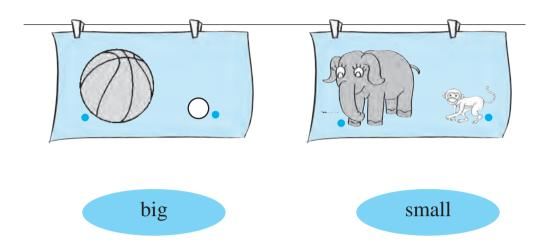







She is my cousin.

■ 3. Match. 连线。〇〇



■ 4. Match and say. 选择填空,并说一说。〇〇〇



A. grandpa B. grandma C. father

F. aunt

E. uncle

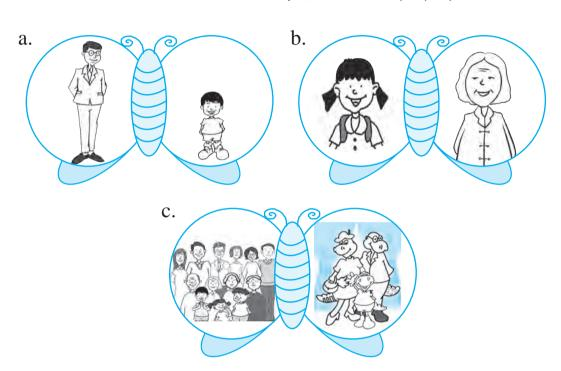
D. mother

G. cousin



Unit 2 Review

■ 1. Listen and circle. 听一听,圈一圈。♡ ♡ ♡



■ 2. Read and choose. 你能选出⋘盖住的单词吗?快来 试一试!读一读,选一选。♡♡♡♡

I have a big family.



() a.



This is my <u>______</u>. She is old.



A. grandpa

B. grandma

) b.

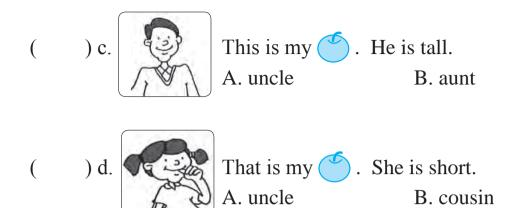





That is my (. She is nice.

A. father

B. mother



■ 3. Do you have a big family? Show your photo and talk about it. 你有一个大家庭吗?看照片并和同伴说一说。♡♡♡



Who is he/she?	He/She is
Who is that boy/girl?	He/She is



听力材料

Lesson 1

1. Listen and circle. a. Hello! This is me. I am a boy. b. I am a student. c. I like to read.

Lesson 2

Listen and colour.
 a. — How old are you? — I am four years old.
 b. — How old are you? — I am five years old.
 d. — How old are you? — I am ten years old.

Lesson 3

1. Listen and circle. a. — Are you happy? — Yes, I am. b. Happy birthday, Li Ming! c. I am six years old.

Lesson 4

1. Listen and circle. a. — What time is it? — It's six o'clock. b. — What time is it? — It's eight o'clock. c. — What time is it? — It's ten o'clock.

Lesson 5

1. Listen and number. 1. I am three years old. 2. Let's learn English. 3. It's four o'clock. Time to go home.

Lesson 6

2. Listen and circle. a. It's five o'clock. Time to read! b. I play with my friends. c. We jump and run.

Unit 1 Review

1. Listen and circle. a. Hello! I am a student. I like to write. b. — How old are you? — I am six years old. c. — What time is it? — It's eight o'clock.

Lesson 7

1. Listen and number. 1. This is my father. 2. This is my mother. 3. This is me.

Lesson 8

1. Listen and circle. a. This is a family. b. This is my brother. His name is Bob. c. This is my sister. Her name is Lynn

Lesson 9

1. Listen and number. 1. This is my father. He is tall. 2. This is my mother. She is short. 3. This is me. I am short.

esson 10

- 1. Listen and circle. a. This is my grandpa. He is old. b. This is my grandma. She is old. c. This is me. I am young. Lesson 11
- 1. Listen and number. 1. Who is she? She is my aunt. 2. Who is he? He is my uncle. 3. This is my cousin.

Lesson 12

1. Listen and draw or a. — Who is that boy? — He is my cousin. b. — Who is he? — He is my uncle. c. — Who is he? — He is my grandpa.

Unit 2 Review

- **1. Listen and circle.** a. This is Li Ming's father. He is tall. b. This is Li Ming's grandma. She is old.
- c. This is Li Ming's family. It's a big family.

Lesson 13

1. Listen and circle. a. This is the living room. b. This is the bedroom. c. This is the kitchen.

l esson 14

1. Listen and match. a. Hi! I am Danny. I am in my bedroom. b. My father is in the living room. c. Where

is my mother? She is in the kitchen. d. My aunt is in the kitchen, too. e. Where is my uncle? He is in the bathroom. f. Where is my cousin? She is in my bedroom, too.

Lesson 15

1. Listen and colour. a. This is a chair. Colour it blue. b. I see a TV. Colour it black. c. This is a picture. Colour it yellow.

Lesson 16

2. Listen and tick. a. This is my bed. b. This is my desk. c. These are my toys.

Lesson 17

1. Listen and number. 1. I watch TV in the living room. 2. I cook in the kitchen. 3. I sleep in the bedroom.

Lesson 18

2. Listen and draw ② **or** ②. a. We play in the bathroom. b. We watch TV in the living room. c. We work in the kitchen.

Unit 3 Review

- 1. Listen and circle. a. This is the kitchen.
- b. Where is my brother? He is in the bathroom.
- c. What do you see? I see a picture.
- d. These are my toys.

Lesson 19

2. Listen and circle. a. — Where is the school?
— There it is. b. — Where is the park? — There it is.
c. — Where is the library? — There it is.

Lesson 20

1. Listen and number. 1. — What do you see on the street? — I see a car. 2. — What do you see on the street? — I see some people. 3. — What do you see on the street? — I see a bus.

Lesson 21

2. Listen and order. a. — Can I help you? — Yes. Three apples, please. b. — Can I help you? — Yes. Five oranges, please. c. — Can I help you? — Yes. Three donuts, please. d. — Can I help you? — Yes. Six oranges, please.

Lesson 22

1. Listen and draw ② or ②. a. Let's play in the park. b. We ride bikes. c. We watch TV together. d. We fly kites.

Lesson 2

1. Listen, number and match. 1. — What do you see? — I see an elephant. 2. — What do you see? — I see a monkey. 3. — What do you see? — I see a tiger.

Lesson 24

1. Listen and draw ② or ②. a. I swing. b. I slide. c. I skip rope. d. We play on the playground.

Unit 4 Review

Listen and circle. a. I slide. b. — What do you see? — I see a tiger. c. Let's play in the park.
 d. — Where is the library? — There it is.